European Heart Journal

Anti-anginal Drugs - Beliefs and Evidence: Systematic Review Covering 50 Years of Medical Treatment --Manuscript Draft--

Manuscript Number:	EURHEARTJ-D-18-01296R1
Full Title:	Anti-anginal Drugs - Beliefs and Evidence: Systematic Review Covering 50 Years of Medical Treatment
Article Type:	Clinical review (Unsolicited)
Keywords:	chronic angina; anti-angina drugs; beta-blockers; calcium antagonists; channel inhibitor; ivabradine.
Corresponding Author:	Roberto Ferrari Azienda Ospedaliero-Universitaria di Ferrara Cona, Ferrara ITALY
Corresponding Author Secondary Information:	
Corresponding Author's Institution:	Azienda Ospedaliero-Universitaria di Ferrara
Corresponding Author's Secondary Institution:	
First Author:	Roberto Ferrari
First Author Secondary Information:	
Order of Authors:	Roberto Ferrari
	Rita Pavasini
	Paolo Guido Camici
	Filippo Crea
	Nicolas Danchin
	Fausto Pinto
	Athanasios Manolis
	Mario Marzilli
	Giuseppe Rosano
	Josè Lopez Sendon
	Kim Fox
Order of Authors Secondary Information:	
Abstract:	Aim: Chronic stable angina is the most prevalent symptom of ischaemic heart disease and its management is a priority. Current guidelines recommend pharmacological therapy with drugs classified as being first line (beta blockers, calcium channel blockers, short acting nitrates) or second line (long-acting nitrates, ivabradine, nicorandil, ranolazine, trimetazidine). Second line drugs are indicated for patients who have contraindications to first line agents, do not tolerate them or remain symptomatic. Evidence that one drug is superior to another has been questioned. Methods and Results: Between January and March 2018, we performed a systematic review of articles written in English over the past 50 years English written articles in Medline and Embase following preferred reporting items and the Cochrane collaboration approach. We included double blind randomized studies comparing parallel groups on treatment of angina in patients with stable coronary artery disease, with a sample size of, at least, 100 patients (50 patients per group), with a minimum follow-up of one week and an outcome measured on exercise testing, duration of exercise being the preferred outcome. Thirteen studies fulfilled our criteria. Nine studies involved between 100 and 300 patients, (2818 in total) and a further 4 enrolled

	greater than 300 patients. Evidence of equivalence was demonstrated for the use of beta-blockers (atenolol), calcium antagonists (amlodipine, nifedipine) and channel inhibitor (ivabradine) in 3 of these studies. Taken all together, in none of the studies was there evidence that one drug was superior to another in the treatment of angina or to prolong total exercise duration. Conclusion: there is a paucity of data comparing the efficacy of antianginal agents. The little available evidence shows that no antianginal drug is superior to another and equivalence has been shown only for three classes of drugs. Guidelines draw conclusions not from evidence but from clinical beliefs.
Suggested Reviewers:	
Opposed Reviewers:	
Additional Information:	
Question	Response
Word Count Manuscript-only (excluding references):	2075
Total Word Count:	4425
Section/Category Name	3. Controversies in Cardiovascular Medicine
Did you cite ESC guidelines where appropriate?	yes
As Corresponding Author, I take full responsibility for all information declared in this notification.	Yes
As Corresponding Author, I agree to be the principal correspondent with the Editorial Office, review the edited manuscript and proof, and make decisions about releasing manuscript information to the media, federal agencies, etc.	Yes
All persons named in the Acknowledgements Section have provided the Corresponding Author with written permission to be named in the manuscript.	Yes
All persons who have made substantial contributions to the manuscript (e.g. data acquisition, analysis, or writing / editing assistance), but who do not fulfill authorship criteria, are named with their specific contributions in the Acknowledgements Section of the manuscript.	Yes
If an Acknowledgements Section is not included in the paper then no other persons have made substantial contributions to this manuscript.	Yes
Please enter the names of the authors who <i>Performed statistical analysis</i>	N/A
Please enter the names of the authors who <i>Acquired the data</i>	RITA PAVASINI; ROBERTO FERRARI
Please enter the names of the authors who <i>Conceived and designed the research</i>	ROBERTO FERRARI; KIM FOX

Please enter the names of the authors who <i>Drafted the manuscript</i>	ROBERTO FERRARI; KIM FOX, RITA PAVASINI, ATHANASIOS MANOLIS, PAOLO CAMICI, FILIPPO CREA, JOSE' LOPEZ-SENDON, MARIO MARZILLI, FAUSTO PINTO, GIUSEPPE ROSANO, NICOLAS DANCHIN
Please enter the names of the authors who <i>Made critical revision of the manuscript for key intellectual content</i>	ROBERTO FERRARI; KIM FOX, RITA PAVASINI, ATHANASIOS MANOLIS, PAOLO CAMICI, FILIPPO CREA, JOSE' LOPEZ-SENDON, MARIO MARZILLI, FAUSTO PINTO, GIUSEPPE ROSANO, NICOLAS DANCHIN
Please enter the names of the authors who did anything else on the manuscript other than what we have listed:	N/A
This manuscript represents valid and substantiated work.	Yes
If asked, I will provide or fully cooperate in obtaining and providing the original data on which the manuscript is based so the editors or their designates can examine it.	Yes
The paper under question is being submitted by an ESC Working Group.	No
Each person listed as co-author has been entered as contributing to at least one part of the manuscript	Yes
TWITTER message (Please submit a catchy Twitter message of max. 140 characters, which we would use to promote this submission in the event of acceptance - Max 140 characters).	Anti-anginal Drugs - Beliefs and Evidence: Systematic Review Covering 50 Years of Medical Treatment

Letter to the Editor

June, 26th 2018

Dear Tom,

Thanks for considering our paper entitled "Anti-anginal Drugs - Beliefs and Evidence:

Systematic Review Covering 50 Years of Medical Treatment" for publication in the *European Heart Journal*.

Please find enclosed the reply to the four Reviewers. All of them liked the manuscript. We have just made the suggestions they requested.

I do believe that our paper provides an important message to the cardiological community: the incredible shortage of data for medical treatment for angina, a pathology affecting millions of patients worldwide. The message is also very timing as the ESC will shortly reconsider the guidelines for medical treatment of angina. These are the reasons why, I hope, our paper could be acceptable for publication in the *European Heart Journal*.

Looking forward to hear and see you soon.

Best wishes

Roberto Ferrari

Letter Revised manuscript

Manuscript: EURHEARTJ-D-18-01296

Title: Anti-anginal Drugs - Beliefs and Evidence: Systematic Review Covering 50 Years of

Medical Treatment

Corresponding Author: Roberto Ferrari, fri@unife.it

Current revision: #1

Reviewer #1

This paper is well-written and demonstrates reasonably in a simple way that no antianginal drug is

superior to another and that equivalence has been shown only for three classes of drugs. I do not

have any particular criticism as for the methodology and the results.

It is not clear to me the legend of Fig. 1. "..... including >300 patients". I understand that this figure

illustrates 76 studies independently from the number of patients included: "(whatever the N of

patients included: 76 RCTs, n=7034)"

Reply to Reviewer #1

Thanks for the positive comments. The Reviewer is right, the legend of Figure 1 is misleading . We

have modified the text.

Modified text: Page 12, Lines 3-4

Figure 1: RCT directly comparing beta-blockers, calcium antagonists, long-acting nitrates,

nicorandil, trimetazidine, and ivabradine for stable angina (76 RCTs, n=7034 patients).

Reviewer #2

This is a well written review by highly reputated and well known experts in the field. The systematic analysis of the literature is thoroughly done. The major conclusion of the authors is that (contrary to statements in the current guidelines) there is no evidence for superiority of a specific class of antianginal drugs over another class of drugs used in clinical routine to treat angina. While this statement might be true for a mere view on disturbances of coronary conductance, it does not consider the major impact of "non-coronary", cardiac and general comorbidities, that also affect the myocardium, the interstitium, and neurons. This may influence the primary choice of antianginal drugs and may be of particular interest in patients with accompanying cardiac and general comorbidities such as ischemic cardiomyopathy, accompanying mitral regurgitaion, atrial fibrillation, autonomic dysfunction, diabetes, arterial hypertension, and so forth. This should be also considered in more detail by the authors. So the "genuine truth" in real world conditions may be not only reflected by the question whether or not the subclassification of antianginal drugs into first and second line type drugs rather than individualizing the antianginal therapy pending on cardiac, circulatory and general comorbidities, which in turn affect the regulation of coronary conductance and myocardial supply/demand ratio of various nutrients aside from oxygen. This aspect should be more strengthened in a revised version of the manuscript.

Reply to Reviewer # 2

Thanks for the comments. Indeed we fully agree with the Reviewer and share his/her concern related to the choice of antianginal drug according to comorbidities, pathophysiology of angina (i.e. non coronary angina or angina with normal epicardial coronary arteries) and to the characteristics of the patients. Actually we have addressed this issue at length in a recent article published in Nature Review (Nat Rev Cardiol. 2018 Feb;15(2):120-132), which has originated the present systematic review. Although this was not the aim of the present systematic review, we have strengthened in the discussion the importance of considering pathogenesis of angina and patient comorbidities when choosing the optimal medical treatment.

Modified text: Page 9, Lines 7-9

In addition, the primary choice of antianginal drug should also take in consideration common comorbidities such as hypertension, mitral regurgitation, atrial fibrillation, autonomic dysfunction and so forth.

Reviewer #3

The aim of the manuscript is to review current treatment of chronic angina in our current Medical setting (with improved revascularisation techniques both in the acute and the chronic setting), and with new drugs that have appeared in recent years.

Criteria to include trials in the study may be arbitrary, but the weight of the evidence is weak. Another view of this serious problem would be to exclude any trial that does not fulfil all the criteria that are compulsory nowadays to include any trial in a review/meta-analysis. The problem would be that the authors would end up with very few studies to assess. For example, the studies used in drugs such as calcium antagonists used as a parameter performance in a stress test at peak plasma levels of the drug, whereas it is currently asked to show benefit with trough levels of the drugs (which has only been done with ivabradine and ranolazine). This issue has not been mentioned in the manuscript.

Studies with one week follow-up would not currently be accepted either to assess chronic treatment. It is a relevant manuscript to stress that treatment of chronic angina is based upon drugs that were approved many years ago, with criteria that nowadays would not be enough.

Page 9, first paragraph. "We should try to select our first line treatment of angina according to our understanding of the predominant pathophysiological mechanisms operating in each individual patient. Similarly, add on therapy is likely to be more effective when considering the potential mechanisms of action." Although highly plausible, there is no evidence to back this sentence. It would therefore be more fair to begin the sentence with (i.e.) "It is therefore plausible to consider..."

Reply to Reviewer #3

Many thanks for the comments. Actually what discussed and suggested by the Reviewer (i.e. exclude any trial that does not fulfil criteria that are nowadays compulsory for being included in a systematic review) indeed was our first approach. However, as correctly pointed out by the

Reviewer we ended up with only few studies related to the beta-blockers, calcium channel blockers and ivabradine, we have stressed this point in the manuscript. We have modified the text on page 9 as suggested by the Reviewer.

Modified text: Page 7, Lines 21-24

Other issues in the earlier studies have made difficult the comparison with the those conducted more recently, for example studies with calcium antagonists evaluated the effect of stress test at peak plasma levels, whereas it is currently asked to show benefit at trough level of the drugs which actually is available only for ivabradine and ranolazine.

Modified text: Page 9, Line 21-22

In conclusion, treatment of chronic angina with the so called first line choice is based upon drugs approved many years ago, with criteria that nowadays would be insufficient.

Modified text: Page 9, Line 9

It is therefore plausible to consider to select our first line treatment of angina according to our understanding of the predominant pathophysiological mechanisms operating in each individual patient and his or her comorbidities.

Reviewer #4

This is an interesting article confirming the paucity of data regarding the efficacy of antianginal

drugs. The main statement is that the few studies available show that beta-blockers, calcium

antagonists and ivabradine are similarly effective as antianginal agents. The authors argue that the

recommendations of the guidelines dividing agents into first and second line drugs are not

supported by evidence. Indeed, this is true and the 2013 ESC guidelines are correctly criticised for

assigning an evidence level A to this recommendation. The problem with the data is also that there

is little information about the efficacy of these drugs as compared to placebo. This problem should

be addressed in the discussion.

Minor point: on page 9 in the first line Prinzmetal is the correct spelling.

Reply to Reviewer #4

Thanks for the comment. We have strengthened the problem related to the paucity and quality of

data through the discussion. We have corrected the spelling of Prinzmetal angina.

Modified text: Page 9 Line 5

with **Prinzmetal angina**

Modified text: Page 7, Lines 21-24

Other issues in the earlier studies have made difficult the comparison with the those conducted

more recently, for example studies with calcium antagonists evaluated the effect of stress test at

peak plasma levels, whereas it is currently asked to show benefit at trough level of the drugs which

actually is available only for ivabradine and ranolazine.

Modified text: Page 9, Line 21-22

In conclusion, treatment of chronic angina with the so called first line choice is based upon drugs

approved many years ago, with criteria that nowadays would be insufficient.

Anti-anginal Drugs - Beliefs and Evidence:

Systematic Review Covering 50 Years of Medical Treatment

Roberto Ferrari^{1,2}, Rita Pavasini^{1,2}, Paolo G. Camici³, Filippo Crea⁴, Nicolas Danchin⁵, Fausto Pinto⁶, Athanasios Manolis⁷, Mario Marzilli^{8,9}, Giuseppe M. C. Rosano^{10,11}, José Lopez-Sendon¹², Kim Fox¹³

- 1: Cardiology Centre, University of Ferrara, Via Aldo Moro 8, 44124, Cona, Ferrara, Italy.
- 2: Maria Cecilia Hospital, GVM Care & Research, Via Corriera 1, Cotignola, Ravenna, Italy.
- 3: Vita Salute University and San Raffaele Hospital, Via Olgettina Milano, 58-60, 20132, Milano, Italy.
- 4: Department of Cardiovascular and Thoracic Sciences, Catholic University, Largo Francesco Vito,
- 1, 00168, Roma, Italy.
- 5: Cardiology, European Hospital Georges-Pompidiou, 20 Rue Leblanc, 75015, Paris, France.
- 6: Lisbon University, Faculty of Medicine, Lisbon, Portugal.
- 7: Department of Cardiology, Asklepeion General Hospital, 1 Vas. Pavlou Street 16673 Voula Athens, Greece.
- 8: Cardiothoracic Department, Lugarno Antonio Pacinotti, 43, 56126, Pisa, Italy.
- 9: Nottola Cardiology Division, Località Nottola, 53045 Ospedali Riuniti Valdichiana Sudest Siena, Italy.
- 10: Clinical Academic Group, St George's Hospital NHS Trust, Blackshaw Rd, London, SW17 0QT, University of London
- 11: Department of Medical Science IRCCS San Raffaele Rome, via della Pisana 235, 00163, Rome, Italy
- 12: Cardiology department, Hospital Universitario La Paz. IdiPaz, Universidad Autónoma de Madrid, Paseo de la Castellana 261, Madrid 28036, Spain.
- 13: National Heart and Lung Institute, Imperial College and Institute of Cardiovascular Medicine and Science, Royal Brompton Hospital, Sydney Street, London SW3 6NP, UK.

Address for correspondence: Roberto Ferrari, MD, Cardiology Centre, Azienda Ospedaliero

Universitaria di Ferrara, Ospedale di Cona, Via Aldo Moro 8, 44124 (Cona) Ferrara, Italy.

Email: <u>fri@unife.it</u> - Telephone: +39 0532 239882; Fax: +39 0532 23784

Abstract count: 292 words.

Keywords: chronic angina; anti-angina drugs; beta-blockers, calcium antagonists, channel inhibitor,

ivabradine.

ABSTRACT

Aim: Chronic stable angina is the most prevalent symptom of ischaemic heart disease and its management is a priority. Current guidelines recommend pharmacological therapy with drugs classified as being first line (beta blockers, calcium channel blockers, short acting nitrates) or second line (long-acting nitrates, ivabradine, nicorandil, ranolazine, trimetazidine).

Second line drugs are indicated for patients who have contraindications to first line agents, do not tolerate them or remain symptomatic. Evidence that one drug is superior to another has been questioned.

Methods and Results: Between January and March 2018, we performed a systematic review of articles written in English over the past 50 years English-written articles in Medline and Embase following preferred reporting items and the Cochrane collaboration approach. We included double blind randomized studies comparing parallel groups on treatment of angina in patients with stable coronary artery disease, with a sample size of, at least, 100 patients (50 patients per group), with a minimum follow-up of one week and an outcome measured on exercise testing, duration of exercise being the preferred outcome. Thirteen studies fulfilled our criteria. Nine studies involved between 100 and 300 patients, (2818 in total) and a further 4 enrolled greater than 300 patients. Evidence of equivalence was demonstrated for the use of beta-blockers (atenolol), calcium antagonists (amlodipine, nifedipine) and channel inhibitor (ivabradine) in 3 of these studies. Taken all together, in none of the studies was there evidence that one drug was superior to another in the treatment of angina or to prolong total exercise duration.

Conclusion: There is a paucity of data comparing the efficacy of antianginal agents. The little available evidence shows that no antianginal drug is superior to another and equivalence has been shown only for three classes of drugs. Guidelines draw conclusions not from evidence but from clinical beliefs.

INTRODUCTION

The first effective treatment for angina, amyl nitrate, was described in 1867 (1) and subsequently in 1879 the benefits of nitroglycerine were reported (2). However it was not until 1964 that propranolol, the first clinically available beta blocker, was introduced into clinical practice for the long term oral management of chronic stable angina (3). Calcium antagonists were identified in 1964 (4) and in 1975 became available (5), licenced for the treatment of angina. Around this time, long acting nitrates in the form of isosorbide dinitrate began to be used for chronic oral therapy (6); the earlier preparations of long-acting nitrates were hampered by the development of drug tolerance (7). Subsequently, modulators of myocardial metabolism (Trimetazidine) (8), ATP-dependent potassium channel openers (Nicorandil) (9), I_f channel inhibitors (Ivabradine) (10) and late inward sodium channel inhibitors (Ranolazine) (11) were introduced. In the late 60s/ 70s, a better understanding of the pathophysiology of angina began to emerge and it became clear that all these various agents improved the symptoms of angina but by different mechanisms.

According to the guidelines, drugs for the symptomatic relief of angina are classified as being first line (beta blockers, calcium channel blockers with short acting nitrates on request) or second line (long-acting nitrates, Nicorandil, Ivabradine, Trimetazidine and Ranolazine) with the recommendation to reserve second line medications for patients who have contraindications to first line agents, do not tolerate them or remain symptomatic (12). However, what is the evidence that any one of these treatments is superior to another? The purpose of this systematic review is to examine the evidence accumulated over the past 50 years since the introduction of propranolol for the efficacy of one antianginal agent compared to another.

METHODS

We performed a systematic review of the literature following Preferred Reporting Items for systematic Reviews and Meta-analysis (PRISMA). Appropriate articles were searched in MEDLINE and in EMBASE. The search was carried out between January and March 2018 to include all papers published in English specifically for the treatment of angina in patients with a diagnosis of stable coronary artery disease and which fulfilled the following criteria: namely, double blind randomized clinical trials comparing parallel groups, two anti-anginal drugs, with a sample size of at least 100 patients (50 patients per treatment group) and a follow-up lasting at least one week. Studies of less than 100 patients (<50 patients per group) were not considered since they were under-powered to draw any meaningful conclusion. Studies comparing an anti-anginal drug versus another drug within the same class were excluded. The inclusion of the papers in the systematic review was decided after analysis of the full-text of papers selected (Figure 1s – supplemental online material).

The outcome of interest was related to the effect of the drugs on the primary outcome measured on exercise testing. Where a number of different exercise parameters were included in the primary outcome then the duration of exercise was selected as the primary outcome.

The quality of the included studies was evaluated with the Cochrane Collaboration approach. In particular, the risk of analytical, selection, adjudication, and attrition bias (expressed as low, moderate, or high risk of bias, as well as incomplete reporting leading to inability to ascertain the underlying risk of bias) was assessed (Figure 2s – supplemental online material).

RESULTS

We identified 72 controlled randomised trials comparing two anti-anginal drugs since 1964 which included 7034 patients (Figure 1). A total of 13 studies fulfilled the criteria set out (13-25), of which 9 enrolled between 100 and 300 patients with more than 50 patients per group (Figure 2). The remaining 4 enrolled more than 300 patients (>150 patients per group) (Figure 3) (17;22;23;25). Table 1 describes the 13 selected studies with the primary outcome results of beta blockers compared to other agents, calcium antagonists compared to other agents and long acting nitrates compared to other agents, respectively.

In the 9 studies enrolling between 100 and 300 patients there was a total of 1611 patients evaluated (13-16;18-21;24). There was only one study where metoprolol was found to be superior to nifedipine on the primary end point (time to 1mm ST depression); however the total exercise time was not improved (15). Thus, in none of the studies was total exercise duration prolonged by any treatment compared to another.

In the 4 studies enrolling more than 300 patients there was a total of 2818 patients evaluated. Again no evidence was found of one drug being superior to another (beta blockers, calcium antagonists and I_f channel inhibitors being tested) with evidence of equivalence between these agents established in three of these studies and close to identical improvement in exercise tolerance in the remaining study. (17;22;23;25).

DISCUSSION

This systematic review over the entire history of orally active treatments for the management of angina pectoris demonstrates that there is paucity of data. Guidelines draw conclusions not from what little data there is but from firmly held clinical beliefs. This is of particular concern bearing in mind that chronic stable angina is one of the most important causes of morbidity worldwide and drugs for the treatment of angina are among the most prescribed of any treatment today. On the basis of this systematic review we can conclude no one anti-anginal drug is superior to another and equivalence has only been demonstrated for the use of beta blockers (atenolol), calcium antagonists (amlodipine, nifedipine) and I_f channel inhibitors (ivabradine).

Although the entry criteria for our analysis was a minimum of 100 patients (at least 50 patients per group in double blind parallel group studies) we did review the literature for any crossover studies with at least 100 patients. Only one compared atenolol with ranolazine and there was no difference in the primary endpoint of time to angina onset; this was following one week of treatment without a washout phase in between the crossover (26).

The development of orally active anti-anginal agents has moved in parallel with the development of clinical trials to test these agents. Clinical trials in the early days were naive in their concept with no understanding of power calculations, hazard ratios etc. or even awareness that failure to prove superiority does not imply equivalence. Other issues in the earlier studies have made difficult the comparison with the those conducted more recently, for example studies with calcium antagonists evaluated the effect of stress test at peak plasma levels, whereas it is currently asked to show benefit at trough level of the drugs which actually is available only for ivabradine and ranolazine. In an attempt to try and draw sound conclusions to confirm if any one drug is superior to another in the management of angina we have chosen to limit our analysis to those studies with at least 50 patients per treatment arm. The data presented from these early studies with different endpoints, using

different methodologies and in particular different somewhat immature methods of analysis make it impossible to perform a formal meta analysis. On the other hand, failure to show superiority in any of the selected studies with at least 100 patients would provide good evidence that no one anti-anginal therapy is superior to another. In order to say that one anti-anginal is equivalent to another we have also concentrated on those studies with more than 150 patients per treatment arm, the likely minimum number to draw this conclusion.

Several different methodologies have in the past been used to assess the success of an anti-anginal agent namely angina diaries, GTN consumption as well as different parameters of the exercise ECG. Subjective assessment of angina frequency and GTN consumption is an unreliable efficacy tool since as patients improve they may do more exercise and not necessarily reduce their angina frequency or GTN consumption; today this would be better assessed with Quality of Life questionnaires. The exercise test using exercise duration or exercise time to moderate angina is considered the gold standard to test an anti-anginal agent by the European and American Agencies (27). In the earlier studies, where a single primary endpoint was not selected we have taken exercise duration as the primary assessment criterion.

In the absence of superiority of any one anti-anginal agent over another and equivalence demonstrated between beta blockers, calcium antagonists, and I_f channel inhibitors, how do we proceed to select the best anti-anginal agent for individual patients?

Studies used to test anti-anginal agents took no regard as to the underlying pathophysiology of the angina symptoms when selecting patients for investigation. It has become clear there are different mechanisms responsible for ischaemia some of which may predominate more in one patient than another. In any patient with angina, increased myocardial oxygen demand, reduction in coronary blood flow (including as a result of epicardial vasospasm or coronary microvascular dysfunction) with alterations in left ventricular filling pressure (that may affect both coronary flow and myocardial oxygen demand) may play a role to a greater or lesser extent in the pathophysiology of angina. Our

recent improved understanding of microvascular angina and the circumstances where it may occur (e.g. post angioplasty angina) has added a whole new dimension as to the appropriate treatment of angina. Various classes of drugs work in different ways, for example beta blockade effectively reduces myocardial oxygen demand but at the expense in certain instances of an increase in coronary vascular resistance; consequently, patients with Prinzmetal angina or microvascular spasm may actually deteriorate by treatment with a beta blocker but benefit from treatment with a vasodilator such as a calcium antagonist. In addition, the primary choice of antianginal drug should also take in consideration common comorbidities such as hypertension, mitral regurgitation, atrial fibrillation, autonomic dysfunction and so forth. It is therefore plausible to consider to select our first line treatment of angina according to our understanding of the predominant pathophysiological mechanisms operating in each individual patient and his or her comorbidities. Similarly, add on therapy is likely to be more effective when considering the potential mechanisms of action.

Also, co-morbidities will be important in selecting the appropriate treatment; for example, in those patients with heart failure a beta blocker and/or Ivabradine should be preferred, patients with diabetes may do better with a calcium antagonist which may also provide more effective blood pressure control. Co-morbidities that are contraindications to use a particular class of drugs will clearly define the appropriate treatments. Anti-anginal drugs without hemodynamic effects might be preferred in patients with low heart rate or low blood pressure.

In conclusion, treatment of chronic angina with the so called first line choice is based upon drugs approved many years ago, with criteria that nowadays would be insufficient. There is no evidence to support the use of first and second line treatments for the management of angina. Rather, the medical therapy of angina should be personalized and tailored towards the individual with an understanding of the likely pathophysiological mechanisms and co-morbidities.

Contributors:

RF, KF conceived and designed the study. RP selected the articles and extracted the data. All the authors analysed and interpreted the data. RF wrote the first draft of the manuscript. All authors approved the final version of the manuscript submitted.

Declaration of interest:

R.F. has received honoraria for steering committee membership and consulting from Novartis and Servier; and for speaking and support for travel to study meetings from Amgen, Bayer, Boehringer Ingelheim, Merck Serono, and Servier. P.G.C. is a consultant for Servier, is part of Board meetings of AstraZeneca, and has received speaking honoraria from Menarini and Servier. F.C. has received honoraria for speaking from BMS, Menarini, Novartis, Sanofi, and Servier; and received grants from Biotronik and Boeringher Ingelheim. N.D. has received personal fees, honoraria, and/or travel expenses from Amgen, Astrazeneca, Bayer, BMS, Boehringer Ingelheim, MSD, Novo-Nordisk, Pfizer, Sanofi, and Servier, K.F. has received personal fees, honoraria, and/or travel expenses from Armgo, AstraZeneca, Broadview Ventures, CellAegis, Servier, and TaurX; and is a director of Vesalius Trials Ltd. A.P.M. has received honoraria for steering committee membership from Bayer, Cardiorentis, and Novartis; received support for travel to study meetings from the same companies; and received personal fees for speaking activities from Amgen, Lilly, Sanofi, and Servier. J.L.L.-S. has received honoraria for steering committee membership from AstraZeneca, Bayer, Boehringer-Ingelheim, GlaxoSmithKline, Menarini, Merck, Novartis, Pfizer, Sanofi, and Servier; received honoraria for speaking from Amgen and Sanofi; and received honoraria for consultancy from Boehringer Ingelheim and Menarini. The other authors declare no competing interests.

Acknowledgments:

This paper originated from the University of Ferrara and it was supported by an unlimited grant from Fondazione Anna Maria Sechi per il Cuore (FASC), Italy.

Table 1. Trials directly comparing beta-blockers, calcium antagonists, long-acting nitrates, nicorandil, trimetazidine, and ivabradine for stable angina.

Author	Medication	N of patients per arm	Dosage	FU	At trough or peak activity Results for PEP	
Beta-Blockers vs other						
VAN DER DOES R. (1992) ⁽¹³⁾	BB vs CCB	74 (CARV)/ 69 (NIF)	25mg bid/ 20mg od	4 weeks	At trough (12 h after last intake) TED at W4 (W x min): NS 350 ± 195 to 471 ± 226 (CARV) 387 ± 286 to 471 ± 261 (NIF)	
ARDISSINO D. (1995)	BB vs CCB	138 (MET)/ 126 (NIF)	200mg od/ 20mg bid	6 weeks	At peak (1h and 4h after last intake) PEP: TST <1mm at W6: S TST: 68 s (MET) vs 42 s (NIF), p<0.05 in favour of MET TED: 44 s(MET) vs 33 s (NIF), NS	
DETRY J.M.R. (1995)	BB vs Trimetazidine	71 (TMZ)/ 78 (Prop)	20mg tid/ 40mg tid	3 months	At peak (3-4h after last intake) PEP: number of AA, TED, TST >1mm at D90: NS AA: -3.5 (TMZ) vs -5.5 (Prop), P =0.117 TED (s): 33 (TMZ) vs 33 (Prop), p=0.982, TST (s): 50 (TMZ) vs 64 (Prop), p=0.481	
FOX K.M. (1996) (17)	BB vs CCB	177 (ATEN)/ 175 (NIF)	50mg bid/ SR 20mg bid	1 year	At peak (2-6h after last intake) TED at W6: NS 91.4 (10) s (ATEN) vs 90.5 (11.1) (NIF) (treadmill) 63.2 (11) (ATEN) vs 63.6 (13.3) (NIF) (bicycle)	
HAUF-ZACHARIOU U (1997) ⁽¹⁸⁾	BB vs Verapamil	126 (CARV)/ 122 (VER)	25mg bid/ 120mg tid	12 weeks	At trough (prior to the morning medication) PEP: TED at W12: NS 380 (9) to 436 (11) (Carved) vs 386 (9) to 438 (11) (VER), P=0.6841	
PEHRSSON S.K. (2000)	BB vs CCB	116 (AML)/ 116 (ATEN)	10mg od/ 100 mg	10 weeks	At peak (2-3h after intake) PEP: TST >1mm (NS) by Week 10: NS 1 min (AML) vs 0.8 (ATEN)	
TARDIF J.C. (2005) (22)	Ivabradine vs BB	632 (IVA)/ 307 (ATEN)	7.5 or 10mg bid/ 100 mg	4 months	At trough (12h after last intake) PEP: TED at M4 (s): NS Change: +86.8±129.0 (IVA) vs. +78.8±133.4 s (ATEN). P< 0.001 for non-inferiority	
LI Y. (2014) (25)	Ivabradine VS BB	166 (IVA)/ 166 (ATEN)	5 or 7.5mg bid/ 12.5 or 25mg bid	12 weeks	At trough (before morning intake) PEP: TED at W12: NS Change: +84.1 ± 130.5 s (IVA) vs 77.8 ± 126.6 s (ATEN), p = 0.0011 for noninferiority	

Calcium Antagonist vs other							
GUERMONPREZ J.L. (1993) (14)	Nicorandil vs Diltiazem	50 (NIC)/ 56 (DILT)	20mg bid/ 60mg tid	90 days	At peak (nicorandil was given at 8h and 20h, TET was done at 10h) Work to peak exercise by D90: NS 42.3 ± 19 to 49.2 ± 24.4 kJ (NIC) From 37.3 ± 18.6 to 46.8 ± 20.6 kJ (DILT), P=0.44		
CHATTERJEE T. (1999) (19)	CCB vs Nicorandil	57 (NIC)/ 64 (AML)	20mg bid/ 10mg od	8 weeks	At trough (12-24 h after last intake) TED , W8 (min): NS 6.7 ± 0.3 to 7.2 ± 0.3 (NIC) 7.3 ± 0.4 to 7.9 ± 0.4 (AML)		
KOYLAN N. (2004) ⁽²¹⁾	Trimetazidine vs Diltiazem	58 (TMZ)/ 58 (DILT)	20mg tid/ 60mg tid	28 days	No information if it was at peak or at trough PEP: TED at D28 (NS) 443.8 ± 117.1 to 477.5 ± 196.7 sec (TMZ) 476.1 ± 187.5 to 493.5 ± 189.3 sec (DILT)		
RUZYLLO W. (2007)	Ivabradine vs CCB	791 (IVA)/ 404 (AML)	7.5 or 10mg bid/ 10mg od	3 months	At trough (12 h after last intake) PEP: TED at M3 (NS) Change: 27.6 ±91.7 (IVA) vs 31.2± 92.0 s (AML), p-value for non-inferiority < 0.001		
Long Acting Nitrates vs other							
ZHU W.L. (2007) (24)	LAN vs Nicorandil	115 (NIC)/ 117 (ISMN)	5mg tid/ 20mg bid	2 weeks	At peak (30 min and 2h after intake) PEP: TST <1mm by W2: NS Change: 59.7 ± 128.6 (NIC) vs 67.7 ±119.1, P=0.623		

BB: beta blocker: CCB: dihydropyridine calcium channel blockers; LAN: long acting nitrates; TMZ: trimetazidine; IVA: ivabradine; PEP: primary endpoint; TED: total exercise duration; MET: metabolic equivalent; W: week; CARV: carvedilol; NIF: nifedipine; Prop: propranolol; NIC: nicorandil; ISMN: isosorbide mononitrates; ATEN: atenolol; DILT:diltiazem; MET: metoprolol; VER:verapamil; AML: amlodipine; NS: not specified. Studies shaded had more than 300 patients.

FIGURE LEGEND

Figure 1: RCT directly comparing beta-blockers, calcium antagonists, long-acting nitrates, nicorandil, trimetazidine, and ivabradine for stable angina (76 RCTs, n=7034 patients).

Figure 2: RCT directly comparing beta-blockers, calcium antagonists, long-acting nitrates, nicorandil, trimetazidine, and ivabradine for stable angina including 100-300 patients (9 RCTs, n=1611 patients)

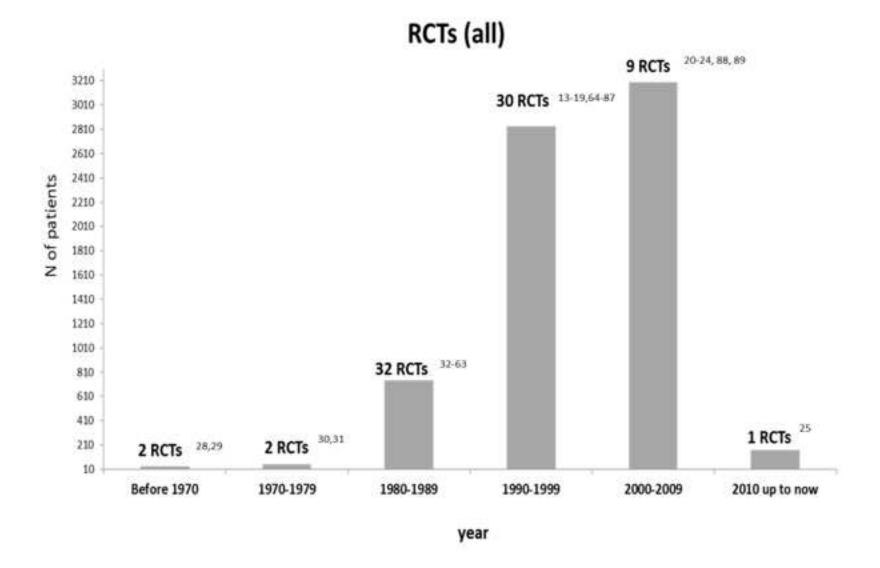
Figure 3: RCT directly comparing beta-blockers, calcium antagonists, long-acting nitrates, nicorandil, trimetazidine, and ivabradine for stable angina including >300 patients (4 RCTs, n=2818 patients)

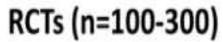
Reference List

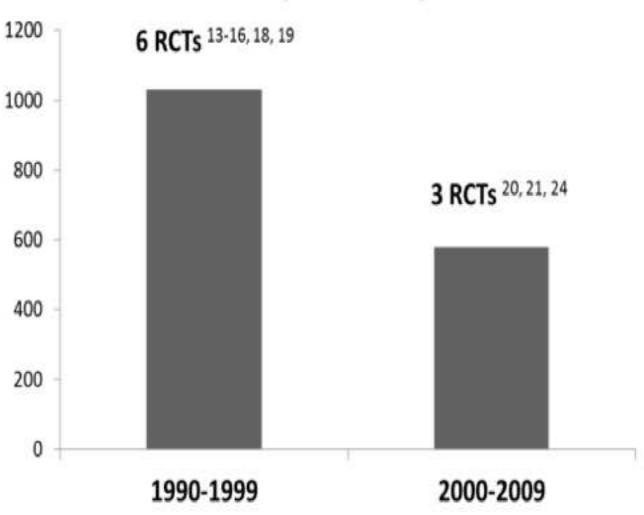
- (1) Lauder Brunton T. On the use of nitrite of amyl in angina pectoris. the Lancet 1867;90(2291):97-8.
- (2) Murrell W. Nitroglycerine as a remedy for angina pectoris. Lancet 1879;113(2894):225-7.
- (3) Srivastava SC DHND. Double-blind trial of propranolol (Inderal) in angina of effort. Br Med J 1964 September 19;2(5411):724-5.
- (4) Melville K.I. SHEHS. Iproveratril: experimental data on coronary dilatation and antiarrhythmic action. Can Med Assoc J 1964 March 28;90:761-70.
- (5) Fleckenstein A. History of calcium antagonists. Circ Res 1983 February;52(2 Pt 2):I3-16.
- (6) Goldberg L PI. En studie over sorbiddinitratets karleffekt. (A study of the vascular effect of sorbide dinitrate.) . Nordisc Medicine 1946;29:190-3.
- (7) Berlin R. Historical aspects of nitrate therapy. Drugs 1987;33 Suppl 4:1-4.
- (8) Mehrotra TN, Bassadone ET. Trimetazidine in the treatment of angina pectoris. Br J Clin Pract 1967 November 11;21(11):553-4.
- (9) Sakai K, Shiraki Y, Nabata H. Cardiovascular effects of a new coronary vasodilator N-(2-hydroxyethyl)nicotinamide nitrate (SG-75): comparison with nitroglycerin and diltiazem. J Cardiovasc Pharmacol 1981 January;3(1):139-50.
- (10) Vilaine JP. The discovery of the selective I(f) current inhibitor ivabradine. A new therapeutic approach to ischemic heart disease. Pharmacol Res 2006 May;53(5):424-34.
- (11) Jain D, Dasgupta P, Hughes LO, Lahiri A, Raftery EB. Ranolazine (RS-43285): a preliminary study of a new anti-anginal agent with selective effect on ischaemic myocardium. Eur J Clin Pharmacol 1990;38(2):111-4.
- (12) Task Force Members, Montalescot G, Sechtem U, Achenbach S, Andreotti F, Arden C, Budaj A, Bugiardini R, Crea F, Cuisset T, Di Mario C, Ferreira JR, Gersh BJ, Gitt AK, Hulot JS, Marx N, Opie LH, Pfisterer M, Prescott E, Ruschitzka F, Sabaté M, Senior R, Taggart DP, van der Wall EE, Vrints CJ; ESCCommittee for Practice Guidelines, Zamorano JL, Achenbach S, Baumgartner H, Bax JJ, Bueno H, Dean V, Deaton C, Erol C, Fagard R, Ferrari R, Hasdai D, Hoes AW, Kirchhof P, Knuuti J, Kolh P, Lancellotti P, Linhart A, Nihoyannopoulos P, Piepoli MF, Ponikowski P, Sirnes PA, Tamargo JL, Tendera M, Torbicki A, Wijns W, Windecker S; Document Reviewers, Knuuti J, Valgimigli M, Bueno H, Claeys MJ, Donner-Banzhoff N, Erol C, Frank H, Funck-Brentano C, Gaemperli O, Gonzalez-Juanatey JR, Hamilos M, Hasdai D, Husted S, James SK, Kervinen K, Kolh P, Kristensen SD, Lancellotti P, Maggioni AP, Piepoli MF, Pries AR, Romeo F, Rydén L, Simoons ML, Sirnes PA, Steg PG, Timmis A, Wijns W, Windecker S, Yildirir A, Zamorano JL. 2013 ESC guidelines on the management of stable coronary artery disease: the Task Force on the management of stable coronary artery disease of the European Society of Cardiology. Eur Heart J 2013 October;34(38):2949-3003.
- (13) van der Does R, Eberhardt R, Derr I, Ehmer B. Efficacy and safety of carvedilol in comparison with nifedipine sustained-release in chronic stable angina. J Cardiovasc Pharmacol 1992;19 Suppl 1:S122-S127.

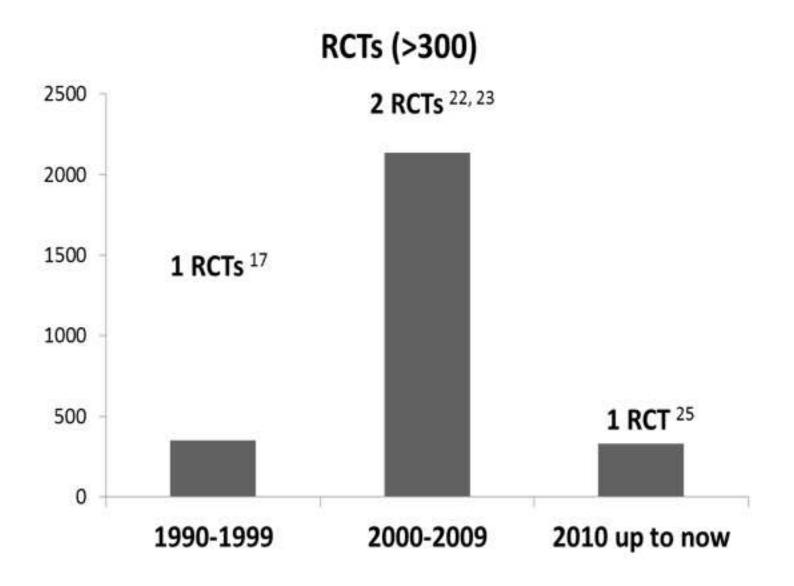
- (14) Guermonprez JL, Blin P, Peterlongo F. A double-blind comparison of the long-term efficacy of a potassium channel opener and a calcium antagonist in stable angina pectoris. Eur Heart J 1993 July;14 Suppl B:30-4.
- (15) Ardissino D, Savonitto S, Egstrup K, Rasmussen K, Bae EA, Omland T, Schjelderup-Mathiesen PM, Marraccini P, Merlini PA, Wahlqvist I, Rehnqvist N, FACC IMAGE Study Group Selection of medical treatment in stable angina pectoris: results of the International Multicenter Angina Exercise (IMAGE) Study. J Am Coll Cardiol 1995 June;25(7):1516-21.
- (16) Detry JM, Sellier P, Pennaforte S, Cokkinos D, Dargie H, Mathes P. Trimetazidine: a new concept in the treatment of angina. Comparison with propranolol in patients with stable angina. Trimetazidine European Multicenter Study Group. Br J Clin Pharmacol 1994 March;37(3):279-88.
- (17) Fox KM, Mulcahy D, Findlay I, Ford I, Dargie HJ. The Total Ischaemic Burden European Trial (TIBET). Effects of atenolol, nifedipine SR and their combination on the exercise test and the total ischaemic burden in 608 patients with stable angina. The TIBET Study Group. Eur Heart J 1996 January;17(1):96-103.
- (18) Hauf-Zachariou U, Blackwood RA, Gunawardena KA, O'Donnell JG, Garnham S, Pfarr E. Carvedilol versus verapamil in chronic stable angina: a multicentre trial. Eur J Clin Pharmacol 1997;52(2):95-100.
- (19) The SWAN study group. Comparison of the antiischaemic and antianginal effects of nicorandil and amlodipine in patients with symptomatic stable angina pectoris: The SWAN study. J Clin Basic Cardiol 1999;2(2):213-7.
- (20) Pehrsson SK, Ringqvist I, Ekdahl S, Karlson BW, Ulvenstam G, Persson S. Monotherapy with amlodipine or atenolol versus their combination in stable angina pectoris. Clin Cardiol 2000 October;23(10):763-70.
- (21) Koylan N, Bilge AK, Adalet K, Mercanoglu F, Buyukozturk K. Comparison of the effects of trimetazidine and diltiazem on exercise performance in patients with coronary heart disease. The Turkish trimetazidine study (TTS). Acta Cardiol 2004 December;59(6):644-50.
- (22) Tardif JC, Ford I, Tendera M, Bourassa MG, Fox K. Efficacy of ivabradine, a new selective I(f) inhibitor, compared with atenolol in patients with chronic stable angina. Eur Heart J 2005 December;26(23):2529-36.
- (23) Ruzyllo W, Tendera M, Ford I, Fox KM. Antianginal efficacy and safety of ivabradine compared with amlodipine in patients with stable effort angina pectoris: a 3-month randomised, double-blind, multicentre, noninferiority trial. Drugs 2007;67(3):393-405.
- (24) Zhu WL, Shan YD, Guo JX, Wei JP, Yang XC, Li TD, Jia SQ, He Q, Chen JZ, Wu ZG, Li ZQ, You K.. Double-blind, multicenter, active-controlled, randomized clinical trial to assess the safety and efficacy of orally administered nicorandil in patients with stable angina pectoris in China. Circ J 2007 June;71(6):826-33.
- (25) Li Y, Jing L, Li Y, Jiang J, Wang Z, Wei J, Li X, Wang L, Xia H, Li T, Liu S, Xing B, Yang Z, Lu Q, Jiang R, Xie P, Shou X, Wang X, Jia Y. The efficacy and safety of ivabradine hydrochloride versus atenolol in Chinese patients with chronic stable angina pectoris. Pharmacoepidemiol Drug Saf 2014 November;23(11):1183-91.
- (26) Rousseau MF, Pouleur H, Cocco G, Wolff AA. Comparative efficacy of ranolazine versus atenolol for chronic angina pectoris. Am J Cardiol 2005 February 1;95(3):311-6.

(27) Committee for medicinal products for human use (CHMP). Guideline on the clinical investigation of anti-anginal medicinal products in stable angina pectoris. 2006. 3-5-2018.









$\label{eq:Supplemental} \textbf{Supplemental online material}$

Index

- -	Search strategy details for Pubmed Search strategy details for EMBASE Table 1s. Trials directly comparing beta-blockers, calcium antagonists,	page 4	page 2 page 3
	long acting nitrates, nicorandil, trimetazidine, ranolazine and ivabradine	r-g-	
	for stable angina		
-	Figure 1s: The flow chart of the systematic review		page 22
-	Figure 2s: Quality assessment of studies included by Cochrane methods	page 21	

Search strategy details for Pubmed

(((("Angina, Stable"[Mesh] OR "Coronary Artery Disease"[Mesh]) NOT ("Angina, Unstable"[Mesh]AND "Acute Coronary Syndrome"[Mesh])))

AND
("Diltiazem"[Mesh] OR "Verapamil"[Mesh] OR "Bepridil"[Mesh] OR "Nifedipine"[Mesh] OR "Amlodipine"[Mesh] ("Biltiazem" [Mesh] OR "Verapamil" [Mesh] OR "Bepridil" [Mesh] OR "Nifedipine" [Mesh] OR "Amlodipine" [Mesh] OR "Felodipine" [Mesh] OR "Isradipine" [Mesh] OR "Isradipine" [Mesh] OR "Isradipine" [Mesh] OR "Nitrendipine" [Mesh] OR "Nitrendipine" [Mesh] OR "Nitrendipine" [Mesh] OR "Isradipine" [Mesh] OR "Molsidomine" [Mesh] OR "Nitrendil" [Mesh] OR "Ranolazine" [Mesh] OR "Fasudil" [Supplementary Concept] OR "Gallopamil" [Mesh] OR "Nitrendil" [Mesh] OR "Gallopamil" [Mesh] OR "Trapidil" [Mesh] OR "Trimetazidine" [Mesh] OR "Acebutolol" [Mesh] OR "Atenolol" [Mesh] OR "Betaxolol" [Mesh] OR "Bisoprolol" [Mesh] OR "Celiprolol" [Mesh] OR "Metoprolol" [Mesh] OR "Nadolol" [Mesh] OR "Oxprenolol" [Mesh] OR "Propranolol" [Mesh] OR "Timolol" [Mesh] OR "Dopindolol" [Supplementary Concept] OR "Carteolol" [Mesh] OR "carvedilol" [Supplementary Concept] OR "Penbutolol" [Mesh] OR "Nebivolol" [Mesh] OR "Labetalol" [Mesh] OR "Sotalol" [Mesh] OR "ivabradine" [Supplementary Concept]))

AND

(("Randomized Clinical Trial" [Publication Type]) OR "Randomized Clinical Trials on Topic" [Mesh]) Set Israel

(("Randomized Clinical Trial" [Publication Type]) OR "Randomized Clinical Trials as Topic" [Mesh]) Sort by: PublicationDate

Search strategy details for EMBASE

MJEMB.EXACT ("stable angina pectoris") OR MJEMB.EXACT ("coronary artery disease") NOT MJEMB.EXACT ("unstable angina pectoris") NOT MJEMB.EXACT("acute coronary syndrome")

AND

EMB.EXACT("nifedipine") OR EMB.EXACT("verapamil") OR EMB.EXACT("nicardipine") OR

EMB.EXACT("nifedipine") OR EMB.EXACT("verapamil") OR EMB.EXACT("hicardipine") OR EMB.EXACT("bepridil") OR EMB.EXACT("lacidipine") OR EMB.EXACT("felodipine") OR EMB.EXACT("diltiazem") OR EMB.EXACT("amlodipine") OR EMB.EXACT("isradipine") OR EMB.EXACT("isradipine") OR EMB.EXACT("isosorbide mononitrate") OR EMB.EXACT("nimodipine") OR EMB.EXACT("isosorbide dinitrate") OR EMB.EXACT("ranolazine") OR EMB.EXACT("ranolazine") OR EMB.EXACT("ranolazine") OR EMB.EXACT("ranolazine") OR EMB.EXACT("fasudil") OR EMB.EXACT("atenolol") OR EMB.EXACT("isosorbide dinitrate") OR EMB.EXACT("ranolazine") OR EMB.EXACT("ranolazine")

EMB.EXACT("propranolol derivative") OR EMB.EXACT("labetalol") OR EMB.EXACT("sotalol") OR EMB.EXACT("timolol") OR EMB.EXACT("ti

EMB.EXACT("pindolol") OR EMB.EXACT("ivabradine") OR EMB.EXACT("carteolol") OR

EMB.EXACT("bisoprolol") OR EMB.EXACT("nadolol") OR EMB.EXACT("oxprenolol") OR

EMB.EXACT("carvedilol")

(MJEMB.EXACT("randomized controlled trial") NOT EMB.EXACT("abstract report")) AND LA(english)

Field Code Changed

Table 1s. Trials directly comparing beta-blockers, calcium antagonists, long acting nitrates, nicorandil, trimetazidine, ranolazine and ivabradine for stable angina

Study selection:

Randomized studies comparing directly antianginal drugs from 2 or 3 different classes in patients with stable angina, with duration at least 1 week and reporting at least 1 of the following outcomes: angina frequency, use of short acting nitrates, exercise test parameters.

Year	Author	Medication	N of patients	Design
1969	BATTOCK D.J. ¹	BB vs LAN	12	Cross-over
1969	GOLDBARG A.N. 2	BB vs LAN	21	Cross-over
1970	AUBERT A.3	BB vs LAN	21	Cross-over
1973	LIVESLEY B.4	BB vs Verapamil vs LAN	32	Parallel
1980	LYNCH P. 5	BB vs CCB	16	Parallel
1981	BOWLES M.J. 6	BB vs Verapamil	21	Cross-over
1981	JOHNSON S.M. ⁷	BB vs Verapamil	18	Parallel
1982	ARNMAN K. 8	BB vs Verapamil	20	Cross-over
1982	FRISHMAN W.H. 9	BB vs Verapamil	12	Cross-over
1982	SADICK N.N. 10	BB vs Verapamil	18	Latin square
1982	SOUTHALL E. 11	BB vs Verapamil	19	Cross-over
1982	SUBRAMANIAN V.B. 12	BB vs Verapamil	22	Cross-over
1983	BOWLES M.J. 13	BB vs Verapamil	21	Cross-over
1983	FINDLAY I.N. 14	BB vs CCB	14	Latin square
1983	HUNG J. 15	BB vs Diltiazem	12	Parallel
1985	KENNY J. 16	BB vs Diltiazem	15	Cross-over
1985	LIANG C.S. 17	CCB vs LAN	34	Parallel
1985	RAE A.P. 18	BB vs CCB	35	Parallel
1985	WHEATLEY D. 19	BB vs Diltiazem	78	Parallel
1986	BJERLE P. 20	BB vs CCB	18	Cross-over
1986	FINDLAY I.N. 21	BB vs CCB	16	Latin square
1986	LOGAN R.L. 22	BB vs CCB	50	Cross-over
1986	McGILL D. 23	BB vs CCB	25	Cross-over
1986	PARKER J.O. 24	BB vs CCB	18	Cross-over
1986	ROMANO M. 25	BB vs Diltiazem	13	Cross-over
1987	DE DIVITIIS O. 26	BB vs Verapamil	26	Parallel
1987	FINDLAY I.N. 27	BB vs Verapamil	15	Parallel
1987	PFLUGFELDER P.W. 28	BB vs CCB	24	Cross-over
1988	CRAKE T. 29	BB vs CCB	11	Cross-over
1988	FRISHMAN W. 30	CCB vs Diltiazem	20	Cross-over
1988	KLINKE W.P. 31	CCB vs Diltiazem	21	Cross-over
1988	SCHNEIDER W. 32	LAN vs Verapamil	14	Cross-over
1988	VAN DIJK R.B. 33	BB vs Diltiazem	33	Cross-over

1988	EMANUELSSON H. 34	LAN vs Diltiazem	25	Parallel
1989	HIGGINBOTHAM M.B. 35	BB vs CCB	21	Cross-over
1989	SHAPIRO W. 36	BB vs CCB	39	Parallel
1990	DALLA-VOLTA S. 37	CCB vs Trimetazidine	39	Cross-over
1990	HUGHES L.O. 38	BB vs Nicorandil	37	Parallel
1990	STONE P.H. 39	BB vs Diltiazem vs CCB	63	Cross-over
1991	BERNINK P.J.L.M. 40	CCB vs Diltiazem	39	Parallel
1991	KREPP H.P. 42	BB vs LAN	30	Parallel
1991	WAYSBORT J. 43	BB vs LAN	20	Parallel
1992	FRISHMAN W.H. 44	BB vs CCB	75	Parallel
1992	KAWANISHI D.T. 45	BB vs CCB	74	Parallel
1992	LAI C. 46	BB vs CCB	16	Cross-over
1992	MEETER K. 47	BB vs Nicorandil	71	Parallel
1992	ULVENSTAM G. 48	CCB vs Nicorandil	58	Parallel
1992	VAN DER DOES R. 49	BB vs CCB	166	Parallel
1993	EGSTRUP K. 50	BB vs CCB	41	Parallel
1993	GUERMONPREZ J.L. 51	Nicorandil vs Diltiazem	123	Parallel
1993	PARAMESHWAR J. 52	BB vs CCB	30	Cross-over
1993	RAFTERY E.B. 53	BB vs Nicorandil	31	Parallel
1993	SINGH S. 54	BB vs CCB	80	Parallel
1994	NADAZDIN A. 55	BB vs Diltiazem	15	Cross-over
1994	WALLACE W.A. 56	BB vs CCB	17	Cross-over
1995	ARDISSINO D. 57	BB vs CCB	280	Parallel
1995	DETRY J.M.R. 58	BB vs Trimetazidine	149	Parallel
1995	VAN DE VEN L.L.M. 59	BB vs LAN	22	Cross-over
1996	DI SOMMA S. 60	BB vs CCB	20	Latin square
1996	FOX K.M. 61	BB vs CCB	608	Parallel
1996	HEUBLEIN B. 62	CCB vs LAN	91	Parallel
1996	SAVONITTO S. 63	BB vs CCB	200	Parallel
1997	HAUF-ZACHARIOU U. 64	BB vs Verapamil	313	Parallel
1997	KLEIN G. 65	BB vs CCB	52	Cross-over
1997	STEFFENSEN R. 66	CCB vs LAN	59	Cross-over
1998	KNIGHT C.J. 67	CCB vs Diltiazem	97	Parallel
1999	CHATTERJEE T. 68	CCB vs Nicorandil	121	Parallel
2000	BASU S.K. 69	CCB vs Diltiazem	20	Cross-over
2000	PEHRSSON S.K. 70	BB vs CCB	442	Parallel
2001	HALL R. 71	CCB vs LAN	97	Parallel
2004	KOYLAN N. 72	Trimetazidine vs Diltiazem	116	Parallel
2005	ROUSSEAU M.F. 73	BB vs Ranolazine	158	Cross-over
2005	TARDIF J.C. 74	Ivabradine vs BB	939	Parallel
2007	RUZYLLO W. 75	Ivabradine vs CCB	1195	Parallel
2007	ZHU W.L. 76	LAN vs Nicorandil	232	Parallel
2014	LI Y. 77	Ivabradine VS BB	168	Parallel

BB = Beta blockers

CCBH = dihydropyridine calcium channel blockers

References

Battock DJ, Alvarez H, Chidsey CA.

Effects of propranolol and isosorbide dinitrate on exercise performance and adrenergic activity in patients with angina pectoris.

Circulation 1969 Feb;39(2):157-69.

2. Goldbarg AN, Moran JF, Butterfield TK, Nemickas R, Bermudez GA.

Therapy of angina pectoris with propranolol and long-acting nitrates.

Circulation 1969 Dec;40(6):847-53.

3. Aubert A. Nyberg G. Slaastad R. et al.

Prophylactic treatment of angina pectoris

Br. Med. J. 1970;1:203-206

4. Livesley B, Catley PF, Campbell RC, Oram S.

Double-blind evaluation of verapamil, propranolol, and isosorbide dinitrate against a placebo in the treatment of angina pectoris.

Br Med J. 1973 Feb 17;1(5850):375-8.

5. Lynch P., Dargie H., Krikler S., et al.

Objective assessment of antianginal treatment.

Br. Med. J. 1980;281:184-187

6. Bowles MJ., Subramanian VB., Davies AB. et al.

Comparison of antianginal actions of verapamil and propranolol.

Br. Med. J. 1981;282-1754

7. Johnson SM., Mauritson DR., Corbett JR., et al.

Double-blind, randomized placebo-controlled comparison of propranolol and verapamil in the treatment of patients with stable angina pectoris.

Am. J Med. 1981;71:443-451

8. Arnman K., Ryden L.

Comparison of metaprolol and verapamil in the treatment of angina pectoris.

Am. J. Cardiol. 1982;49:821-827

9. Frishman WH., Klein NA., Klein P. et al.

Comparison of oral propranolol and verapamil for combined systemic hypertension and angina pectoris. Am. J. Cardiol. 1982;50:1164-1172

10. Sadick NN., Tan AT., Fletcher PJ., et al.

A double-blind randomized trial of propranolol and verapamil in the treatment of effort angina. *Circulation* 1982;66:574-579.

11. Southall E., Nutt NR., Thomas RD.

Chronic stable angina

J. Int. Med. Res. 1982;10:361-366

12. Subramanian VB, Bowles MJ, Davies AB, Raftery EB.

Calcium channel blockade as primary therapy for stable angina pectoris. A double-blind placebo-controlled comparison of verapamil and propranolol.

Am. J. Cardiol. 1982; 50(5): 1158-63.

13. Bowles MJ, Bala Subramanian V, Davies AB, Raftery EB.

Double-blind randomized crossover trial of verapamil and propranolol in chronic stable angina.

Am Heart J. 1983 Dec;106(6):1297-306.

14. Findlay IN., Dargie HJ.

The effects of nifedipine, atenolol and that combination on left ventricular function. *Postgrad. Med. J.* 1983;59(suppl 2):70-73

15. Hung J, Lamb IH, and Connolly SJ.

The effect of diltiazem and propranolol, alone and in combination, on exercise performance and left ventricular function in patients with stable effort angina: A double-blind, randomized, and placebo-controlled study. *Circulation* 1983;68:560-567.

16. Kenny J, Kiff P, Holmes J, and Jewitt DE.

Beneficial effects of diltiazem and propranolol, alone and in combination, in patients with stable angina pectoris. *Br. Heart J.* 1985;53:43-46.

17. Liang CS., Coplin B., Wellington K.

Comparison of antianginal efficacy of nifedipine and isosorbide dinitrate in chronic stable angina. *Am. J. Cardiol.* 1985;55:9E-14E.

18. Rae AP., Beattie JM., Lawrie TD., et al.

Comparative clinical efficacy of bepridil, propranolol and placebo in patients with chronic stable angina. *Br. J. Clin. Pharmacol.* 1985;19:343-352

19. Wheatley D.

A comparison of diltiazem and atenolol in angina. *Postgrad. Med. J.* 1985; 61(719): 785-9.

20. Bjerle P., Olofsson B., Glimvik O.

Nicardipine and propranolol in angina pectoris.

Br J Clin. Pharmacol. 1986;225(suppl):339S-343S.

21. Findlay IN., MacLeod K., Ford M. et al.

Treatment of angina pectoris with nifedipine and atenolol.

Br Heart J. 1986;55:240-245

22. Logan R., Ikram H., Webster M. et al.

Comparative efficacy of nicardipine hydrochloride and atenolol in the treatment of chronic stable angina. *Br. J. Clin. Pharmacol.* 1986;22(suppl):345S-350S.

23. McGill D., McKenzie W., McCredie M.

Comparison of nicardipine and propranolol for chronic stable angina pectoris.

Am. J. Cardiol. 1986;57:39-43.

24. Parker JO., Farrell B.

Comparative antianginal effects of bepridil and propranolol in angina pectoris.

Am. J. Cardiol. 1986;58:449-452.

25. Romano M., di Marco T., Cotecchia MR., et al.

Long-term management of exercise-induced myocardial ischemia.

Int. J. Clin. Pharmacol. Ther. Toxicol. 1986;24:551-554.

26. De Divitiis O., Liguori V., Di Somma S. et al.

Bisoprolol in the treatment of angina pectoris.

Eur. Heart J. 1987;8(suppl M):43-54.

27. Findlay IN, MacLeod K, Gillen G, Elliott AT, Aitchison T, Dargie HJ.

A double blind placebo controlled comparison of verapamil, atenolol, and their combination in patients with chronic stable angina pectoris.

Br Heart J 1987; 57(4): 336-43.

28. Pflugfelder PW., Humen DP., O'Brien PA., et al.

Comparison of bepridil with nadolol for angina pectoris.

Am. J. Cardiol. 1987;59:1283-1288.

29. Crake T., Mulcahy D., Wright C., et al.

Labetalol in the treatment of stable exertional angina pectoris.

Eur Heart J. 1988;9:1200-1205.

30. Frishman W, Charlap S, Kimmel B, Teicher M, Cinnamon J, Allen L et al.

Diltiazem, nifedipine, and their combination in patients with stable angina pectoris: effects on angina, exercise tolerance, and the ambulatory electrocardiographic ST segment.

*Circulation 1988;77(4):774-86.

, , ,

31. Klinke WP, Kvill L, Dempsey EE, Grace M.

A randomized double-blind comparison of diltiazem and nifedipine in stable angina.

J. Am. Coll. Cardiol. 1988;12(6):1562-1567.

32. Schneider W., Maul FD., Bussmann WD., et al.

Comparison of the antianginal efficacy of isosorbide dinitrate (ISDN) 40 mg and verapamil 120 mg three times daily in the acute trial and following two-week treatment.

Eur. Heart J. 1988;9:149-158.

33. van Dijk RB, Lie KI, Crijns HJ.

Diltiazem in comparison with metoprolol in stable angina pectoris.

Eur Heart J. 1988 Nov;9:1194-9.

34. Emanuelsson H, Ake H, Kristi M, Arina R.

Effects of diltiazem and isosorbide-5-mononitrate, alone and in combination, on patients with stable angina pectoris.

Eur J Clin Pharmacol 1989;36(6):561-566.

35. Higginbotham MB, Morris KG, Coleman RE, Cobb FR.

Chronic stable angina monotherapy. Nifedipine versus propranolol.

Am J Med 1989; 86(1A): 1-5.

36. Shapiro W, Narahara KA, Kostis JB, Thandroyen F, Zohman LR.

Comparison of atenolol and nifedipine in chronic stable angina pectoris.

Am J Cardiol 1989; 64(3): 186-90.

37. Dalla-Volta S, Maraglino G, Della-Valentina P, Viena P, Desideri A.

Comparison of trimetazidine with nifedipine in effort angina: a double-blind, crossover study. *Cardiovasc Drugs Ther*. 1990 Aug;4 Suppl 4:853-9.

38. Hughes LO, Rose EL, Lahiri A, Raftery EB.

Comparison of nicorandil and atenolol in stable angina pectoris.

Am J Cardiol 1990; 66(7): 679-82.

39. Stone PH, Gibson RS, Glasser SP, DeWood MA, Parker JD, Kawanishi DT et al.

Comparison of propranolol, diltiazem, and nifedipine in the treatment of ambulatory ischemia in patients with stable angina. Differential effects on ambulatory ischemia, exercise performance, and anginal symptoms. The ASIS Study Group.

Circulation 1990; 82(6): 1962-72.

40. Bernink PJ, de WP, ten CF, Remme WJ, Barth J, Enthoven R et al.

An 8-week double-blind study of amlodipine and diltiazem in patients with stable exertional angina pectoris. J Cardiovasc Pharmacol 1991; 17 Suppl 1: S53-S56

41. Krepp HP.

Evaluation of the antianginal and anti-ischemic efficacy of slow-release isosorbide-5-mononitrate capsules, bupranolol and their combination, in patients with chronic stable angina pectoris. Cardiology 1991;79 Suppl 2:14-8.

42. Waysbort J, Meshulam N, Brunner D.

Isosorbide-5-mononitrate and atenolol in the treatment of stable exertional angina. *Cardiology*. 1991;79 Suppl 2:19-26.

43. Frishman WH.

Comparative efficacy and concomitant use of bepridil and beta blockers in the management of angina pectoris. *Am. J. Cardiol.* 1992;69:50D-55D.

44. Kawanishi DT, Reid CL, Morrison EC, et al.

Response of angina and ischemia to long-term treatment in patients with chronic stable angina: a double-blind randomized individualized dosing trial of nifedipine, propranolol and their combination. *J Am Coll Cardiol* 1992 Feb:19:409-17.

45. Lai C., Onnis E., Orani E. et al.

Felodipine improves the anti-ischaemic effect of metoprolol in stable effort induced angina. *Drug Invest.* 1992;4:30-33.

46. Meeter K, Kelder JC, Tijssen JG, et al.

Efficacy of nicorandil versus propranolol in mild stable angina pectoris of effort: A long-term, double-blind, randomized study.

J Cardiovasc Pharmacol 1992;20:S59-S66.

47. Ulvenstam G, Diderholm E, Frithz G, et al.

Antianginal and anti-ischemic efficacy of nicorandil compared with nifedipine in patients with angina pectoris and coronary heart disease: a double-blind, randomized, multicenter study. J Cardiovasc Pharmacol 1992;20:S67-S73.

48. van der Does R, Eberhardt R, Derr I, Ehmer B.

Efficacy and safety of carvedilol in comparison with nifedipine sustained-release in chronic stable angina. *J Cardiovasc Pharmacol* 1992; 19 Suppl 1: S122-S127.

49. Egstrup K., Andersen Jr PE.

Transient myocardial ischemia during nifedipine therapy in stable angina pectoris, and its relation to coronary collateral flow and comparison with metoprolol.

Am. J. Cardiol. 1993;71:177-183.

50. Guermonprez JL, Blin P, Peterlongo F.

A double-blind comparison of the long-term efficacy of a potassium channel opener and a calcium antagonist in stable angina pectoris.

Eur Heart J 1993 Jul;14:30-4.

51. Parameshwar J., Keegan J., Mulcahy D. et al.

Atenolol or nicardipine alone is as efficacious in stable angina as their combination.

Int. J. Cardiol. 1993;40:135-141.

52. Raftery EB, Lahiri A, Hughes LO, Rose EL.

A double-blind comparison of a beta-blocker and a potassium channel opener in exercise induced angina. *Eur Heart J* 1993; 14 Suppl B: 35-9.

53. Singh S.

Long-term double-blind evaluation of amlodipine and nadolol in patients with stable exertional angina pectoris. *Clin Cardiol* 1993;16:54-8.

54. Nadazdin A., Davies GJ.

Investigation of therapeutic mechanisms of atenol and diltiazem in patients with variable-threshold angina. *Am. Heart J.* 1994;127:312-317.

55. Wallace WA., Wellington KL., Chess MA., et al.

Comparison of nifedipine gastrointestinal therapeutic system and atenolol on antianginal efficacies and exercise hemodynamic responses in stable angina pectoris.

Am. J. Cardiol. 1994;73:23-28.

56. Ardissino D., Savonitto S., Egstrup K. et al.

Selection of medical treatment in stable angina pectoris.

J. Am. Coll. Cardiol. 1995;25:1516-1521.

57. Detry JM, Leclerca PJ.

Trimetazidine European Multicenter Study versus propranolol in stable angina pectoris: contribution of Holter electrocardiographic ambulatory monitoring. Am J Cardiol. 1995 Aug 24;76(6):8B-11B.

58. van de Ven LL., Vermeulen A. Tans JG., et al.

Which drug to choose for stable angina pectoris.

Int. J. Cardiol. 1995;47:217-223.

59. Di Somma S., de Divitiis M., Bertocchi F., et al.

Treatment of hypertension associated with stable angina pectoris.

Cardiologia 1996;41:635-643.

60. Fox KM, Mulcahy D, Findlay I, Ford I, Dargie HJ.

The Total Ischemic Burden European Trial TIBET Effects of atenolol, nifedipine SR and their combination on the exercise test and the total ischemic burden in 608 patients with stable angina The TIBET Study Group. Eur Heart J 1996;17(1):96-103.

61. Heublein B, Amende I, Blanke PM, Baunack F, Breuer HW.

Nisoldipine versus isosorbide dinitrate in coronary heart disease: results of a double-masked study. Clin Ther 1996;18(3):448-459.

62. Savonitto S, Ardissiono D, Egstrup K, et al.

Combination therapy with metoprolol and nifedipine versus monotherapy in patients with stable angina pectoris. Results of the International Multicenter Angina Exercise (IMAGE) Study.

J Am Coll Cardiol 1996 Feb;27:311-6.

63. Hauf Z, Blackwood RA, Gunawardena KA, Donnell JG, Garnham S, and Pfarr E.

Carvedilol versus verapamil in chronic stable angina: a multicentre trial. Eur J Clinl Pharmacol 1997;52:95-100.

64. Klein G, Pfafferott C, Beil S, Gehring J, Niemelä M, Kendall MJ.

Effect of metoprolol and amlodipine on myocardial total ischemic burden in patients with stable angina pectoris. J Clin Pharm Ther 1997;22(5-6):371-378

65. Steffensen R., Melchior T., Bech J., et al.

Effects of amlodipine and isosorbide dinitrate on exercise-induced and ambulatory ischemia in patients with chronic stable angina pectoris.

Cardiovasc. Drugs Ther. 1997;11:629-635.

66. Knight C, Fox K.

Amlodipine versus diltiazem as additional antianginal treatment to atenolol.

Am J Cardiol 1998;81(2):133-136.

67. Chatterjee T, Fleisch M, Meier B, et al.

Comparison of the antiischaemic and antianginal effects of nicorandil and amlodipine in patients with symptomatic stable angina pectoris: The SWAN study.

Journal of Clinical & Basic Cardiology 1999;2:213-7.

68. Basu SK, Kinsey CD, Miller AJ, Lahiri A.

Improved efficacy and safety of controlled-release diltiazem compared to nifedipine may be related to its negative chronotropic effect.

Am J Ther. 2000 Jan;7(1):17-22.

69. Pehrsson SK, Ringqvist I, Ekdahl S, Karlson BW, Ulvenstam G, Persson S.

Monotherapy with am odipine or atenolol versus their combination in stable angina pectoris. Clin Cardiol 2000; 23(10): 763-70.

70. Hall R, Chong C.

A double-blind, parallel-group study of amlodipine versus long-acting nitrate in the management of elderly patients with stable angina.

Cardiology 2001;96(2):72-77.

71. Koylan N, Bilge AK, Adalet K, Mercanoglu F, Buyukozturk K.

Comparison of the effects of trimetazidine and diltiazem on exercise performance in patients with coronary heart disease. The Turkish trimetazidine study (TTS). Acta Cardiol 2004; 59(6): 644-50

72. Rousseau M, Pouleur H, Cocco G, Wolff A.

Comparative efficacy of ranolazine versus atenolol for chronic angina pectoris. *Am. J. Cardiol.* 2005;95:311-6.

73. Tardif J.C.,Ford I., Tendera M., Bourassa MG., Fox K. for the INITIATIVE Investigators

 $Efficacy\ of\ ivabradine,\ a\ new\ selective\ I_f\ inhibitor,\ compared\ with\ atenolol\ in\ patients\ with\ chronic\ stable\ angina.$ Eur. Heart J. 2005; 26, 2529-2536.

74. Ruzyllo W, Tendera M, Ford I, et al.

Antianginal efficacy and safety of ivabradine compared with amlodipine in patients with stable effort angina pectoris: A 3-month randomised, double-blind, multicentre, noninferiority trial. Drugs 2007;67:393-405

75. Zhu WL, Shan YD, Guo JX, et al.

Double-blind, multicenter, active-controlled, randomized clinical trial to assess the safety and efficacy of orally administered nicorandil in patients with stable angina pectoris in China. Circulation Journal 2007 Jun;71:826-33.

76. Li Y., Jing L., Li Y., et al.

The efficacy and safety of ivabradine hydrochloride versus atenolol in Chinese patients with chronic stable angina

Pharmacoepidemiol Drug Saf. 2014 Nov; 23(11):1183-91

Figure 1s: The flow-chart of the systematic review

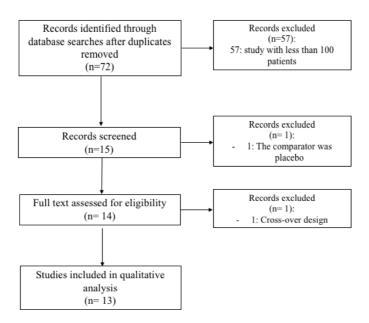
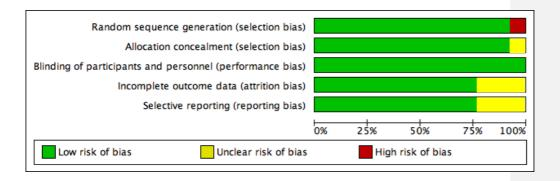


Figure 2s: Quality assessment of studies included by Cochrane methods



Word count

WORD COUNT

PARTIAL: 2075

TOTAL: 4425

Permissions information

"The authors do hereby declare that all illustrations and figures in the manuscript are entirely original and do not require reprint permission."

ABSTRACT

Aim: Chronic stable angina is the most prevalent symptom of ischaemic heart disease and its management is a priority. Current guidelines recommend pharmacological therapy with drugs classified as being first line (beta blockers, calcium channel blockers, short acting nitrates) or second line (long-acting nitrates, ivabradine, nicorandil, ranolazine, trimetazidine). Second line drugs are indicated for patients who have contraindications to first line agents, do not tolerate them or remain symptomatic. Evidence that one drug is superior to another has been questioned. Methods and Results: Between January and March 2018, we performed a systematic review of articles written in English over the past 50 years English written articles in Medline and Embase following preferred reporting items and the Cochrane collaboration approach. We included double blind randomized studies comparing parallel groups on treatment of angina in patients with stable coronary artery disease, with a sample size of, at least, 100 patients (50 patients per group), with a minimum follow-up of one week and an outcome measured on exercise testing, duration of exercise being the preferred outcome. Thirteen studies fulfilled our criteria. Nine studies involved between 100 and 300 patients, (2818 in total) and a further 4 enrolled greater than 300 patients. Evidence of equivalence was demonstrated for the use of beta-blockers (atenolol), calcium antagonists (amlodipine, nifedipine) and channel inhibitor (ivabradine) in 3 of these studies. Taken all together, in none of the studies was there evidence that one drug was superior to another in the treatment of angina or to prolong total exercise duration.

Conclusion: there is a paucity of data comparing the efficacy of antianginal agents. The little available evidence shows that no antianginal drug is superior to another and equivalence has been shown only for three classes of drugs. Guidelines draw conclusions not from evidence but from clinical beliefs.

ICMJE Conflicts of Interest form (1 for each author listed)

Click here to access/download

ICMJE Conflicts of Interest form (1 for each author listed)

icmje pAVASINI.pdf

Click here to access/download

ICMJE Conflicts of Interest form (1 for each author listed)

ICJME LOPEZ SENDON.pdf

ICJME CAMICI

Click here to access/download

ICMJE Conflicts of Interest form (1 for each author listed)

ICJME CAMICI.pdf

Click here to access/download

ICMJE Conflicts of Interest form (1 for each author listed)

ICJME FOX.pdf

Click here to access/download

ICMJE Conflicts of Interest form (1 for each author listed)

icjme ROSANO.pdf

ICMJE Conflicts of Interest form (1 for each author listed)

Click here to access/download

CMJF Conflicts of Interest form (1 for each

ICMJE Conflicts of Interest form (1 for each author listed)

icmje-coi-form_Ćrea (1).pdf

ICMJE Conflicts of Interest form (1 for each author listed)

Click here to access/download

ICMJE Conflicts of Interest form (1 for each author listed)

FERRARI ICMJE.pdf