

Article **Probabilistic Logic Models for the Lightning Network**

Damiano Azzolini *🕩 and Fabrizio Riguzzi 🕩

Dipartimento di Matematica e Informatica, Università di Ferrara, Via Saragat 1, 44122 Ferrara, Italy; fabrizio.riguzzi@unife.it

* Correspondence: damiano.azzolini@unife.it

Abstract: The Lightning Network (LN) has emerged as one of the prominent solutions to overcome the biggest limit of blockchain based on PoW: scalability. LN allows for creating a layer on top of an existing blockchain where users can send payments and micro-payments without waiting long confirmation times. One of the key features of LN is that payments can also be sent towards nodes that are not directly connected. From the routing perspective, the balance of an edge that connects two nodes is known, but the distribution between the two involved ends is unknown. Thus, the process of sending payments is based on a trial and error approach, and the routing can be considered probabilistic. Probabilistic Logic Programming (PLP) is a powerful formalism that allows the representation of complex relational domains characterized by uncertainty. In this paper, we study the problem of reasoning about the existence of a path between two nodes that can route a payment of a given size leveraging multiple models based on PLP. We adopt some recently proposed extensions of PLP and develop several models that can be adapted to represent multiple scenarios.

Keywords: probabilistic logic programming; Lightning Network; probabilistic modeling



Citation: Azzolini, D.; Riguzzi, F. Probabilistic Logic Models for the Lightning Network. *Cryptography* 2022, *6*, 29. https://doi.org/10.3390/ cryptography6020029

Academic Editor: Kentaroh Toyoda

Received: 14 April 2022 Accepted: 10 June 2022 Published: 15 June 2022

Publisher's Note: MDPI stays neutral with regard to jurisdictional claims in published maps and institutional affiliations.



Copyright: © 2022 by the authors. Licensee MDPI, Basel, Switzerland. This article is an open access article distributed under the terms and conditions of the Creative Commons Attribution (CC BY) license (https:// creativecommons.org/licenses/by/ 4.0/).

1. Introduction

Since the publication of Nakamoto's paper in 2008 [1], the blockchain has attracted increasing interest, both in industry and academia. Defined as a distributed ledger shared between peers, the blockchain is now one of the most discussed topics in many research areas, such as telecommunications, economics, and cryptography. Bitcoin was one of the first protocols leveraging the blockchain to allow theoretically secure transactions between nodes. These transactions are included into blocks and, to append a block to the blockchain, a user needs to solve a computationally intensive task called Proof of Work (PoW) that consists of finding a hash for the desired block that satisfies some constraints. Blocks are chained together by inserting into these a reference to the previous one. The difficulty of the PoW increases over time and is dynamically adjusted to have approximately 1 block appended to the blockchain every 10 minutes. This, on the one hand, is a mechanism that reduces the probability of tampering since, to modify the content of a block, a user needs to provide a new PoW for all the blocks between the modified one and the last discovered block. On the other hand, the PoW is one of the main bottlenecks for the scalability of Bitcoin (and, in general, blockchains based on PoW). To handle an increasing number of transactions, several solutions have been proposed, such as the adoption of different mechanisms not based on PoW [2]. One of these alternative approaches is the Lightning Network (LN) [3]: with LN, users create a new layer on top of an existing blockchain where payments can be quickly executed by opening payment channels, locking some funds in and utilizing these funds for the transactions. One of the key features of LN channels is that, from the outside, only the total balance of a channel is known, and not the balance available at the two ends. This is a feature introduced to increase the security of the network. Payments can also travel from two nodes not directly connected by edges, through multi-hop payments. The unknown distribution of a channel's funds makes the

problem of path finding probabilistic: the presence of a path between two nodes does not imply that a payment of a certain size can be successfully routed through it.

Probabilistic Logic Programming (PLP) [4,5] is a powerful formalism to represent domains with uncertain relations while retaining all the expressive power of LP, and it has been already applied to solve many different tasks, also in the context of the blockchain [6]. The structure induced by the LN can be considered as a graph. Logic-based languages are particularly effective in representing relational data and graph structures in general. Moreover, PLP it is a well studied research field with a lot of different available inference algorithms whose correctness has been deeply analysed [7]. For this reason, PLP is a perfect candidate to model the LN.

In this paper, we show how to leverage PLP and its recently published extensions to model the LN to compute several properties (all the models are available at: https://bitbucket.org/machinelearningunife/ln_plp_models/src/master/, accessed 1 June 2022). With PLP it is possible, with a simple representation, to compute the probability that a payment came from a certain path or to select the optimal node placement and fund distributions to maximize the routing probability. All these models can also provide considerations regarding the security and the anonymity of the payments. The main goal of the paper is to introduce different models and discuss how they can be applied in the context of LN, and not to provide considerations on its overall structure and topology, as this has already been considered in related works [8–10]. To test our approaches, we run some experiments on synthetic datasets that mimic the LN structure with the capacity of the channels chosen from a snapshot of the real LN.

The paper is structured as follows: Section 2 discusses related work and Section 3 introduces the basic concepts regarding the blockchain and the Lightning Network. Section 4 provides an overview of Logic Programming, Probabilistic Logic Programming, and its extensions, which are applied to develop the models discussed in Section 5. We tested the models and discuss some obtainable information in Section 6. Section 7 provides some final remarks and concludes the paper.

2. Related Work

There are several related works in the context of Lightning Network analysis. In [8], the authors provide a topological analysis of the LN, identify some features such as the average shortest path between two nodes and the degree distribution, and study its robustness in case of edges or node removal. Similar considerations can be found in [9,10].

Several attack vectors driven by nodes and edges configurations have been analysed: in [11], the authors studied a Denial of Service attack based on the LN routing mechanism; in [12], the authors show the vulnerability of the LN in the case of balance lockdown ("lockdown attack"), where the funds in some edges are blocked in multi hop payments, completely freezing some nodes.

In [13], the authors discuss how nodes anonymity is affected by the routing mechanism, and, in [14], the authors analyse how multiple payment attempts can disclose the balance distribution of an edge.

The authors of [15] propose a probabilistic model of the LN where each edge has an associated probability and discuss the path success probability associated with a payment. Here, we extend this model by considering, differently from [15], multiple models to compute the probability that at least one path exists between two nodes.

Logic Programming and Probabilistic Logic Programming have already been adopted to model the LN. In [16], the authors introduced a deterministic model, so not considering uncertainty on the nodes. This model has been extended in [17], where the authors introduced uncertainty on the distribution of funds. The authors of [16,17] propose a Logic and a Probabilistic Logic model of the LN: we extend these models, also by applying new formalism, such as PRLP, POLP, and PALP, to handle an extended class of queries and tasks.

In [18], the authors represent the LN with a percolation process [19] and discuss the possible parameters that may influence its structure. They mainly focus on the structure

of the network to describe whether a new edge will be added between two nodes, and consider deterministic connections (i.e., two nodes are connected if there is a path). We differ from this work because our focus is on the routing process and we consider probabilistic paths (with a probability dependent on the payment size). In [20], the authors study LN transaction fees (fee base and fee rate) and suppose that the sender always selects the cheapest route. We do not include transaction fees in our models, but we consider multiple paths in our simulations. Moreover, our focus is on routing while their focus is on the study of the transaction fees and the economic incentives for the nodes. Finally, the authors of [21] develop different mathematical models to study routing process and propose a novel routing algorithm. We differ from this work because we leverage existing tools to study the routing and do not propose new algorithms. Rather, our goal is to provide tools to extract possible information from the network.

3. Blockchain and Lightning Network

The blockchain can be considered as a distributed ledger composed of blocks chained by cryptographic functions. Every user controls one or more address, each one associated with a public-private key pair, needed to sign transactions and collect funds. Each address can store funds in the form of bitcoin (or fraction of it). Users can send transactions to other users. These typically involve a movement of funds from one or more source addresses to one or more destination addresses. Transactions are gathered by miners and inserted into a block. Each transaction has an associated fee that is collected as a reward by the miner that includes it into a block successfully appended to the blockchain. Every block also contains a reference to the previous one. In the case of Bitcoin, to append a block to the blockchain, a user must provide a solution to a computationally intensive task called Proof of Work (PoW). To solve the PoW, a user must provide a hash for a block that is smaller than a target value. Currently, this problem can only be solved through brute forcing, i.e., trying all possible hashes until a valid one is found, so it is a very challenging task. However, the effective validity of a hash is easy to check. Thanks to the chain of blocks that is created by adding blocks to the blockchain, if a malicious user wants to rewrite the content of a block, he/she needs to provide a PoW for all the next blocks up to the last discovered.

To keep the number of discovered blocks approximately constant over time, the target value is dynamically adjusted. This is a hardcoded specification, and it is one of the main limitations to scalability. Moreover, users need to wait some time before seeing their transactions included into a block since it is not guaranteed that the last executed transactions are the ones that will be included in the next block. Furthermore, due to the possibility of double spending attacks [22], users wait for some confirmation blocks built on top of the one containing the transaction of interest.

Another factor that limits the number of manageable transactions per second is the maximum block size, set to 1Mb (https://en.bitcoin.it/wiki/Scalability_FAQ, accessed 1 June 2022). In addition, this is a value hardcoded into the software running the Bitcoin blockchain, so it is unlikely that it will be changed in the future since it will require a backward incompatible update, and the effective benefits are still not truly clear (https://en.bitcoin.it/wiki/Block_size_limit_controversy, accessed 1 June 2022).

Several solutions have been proposed during the years to alleviate the scalability problem: the first was Segregated Witnesses, which moved some of the information stored into a transaction out of it and introduced the concept of Virtual Size and block weight associated with a transaction. Another proposal, currently under discussion, is the adoption of Schnorr signatures [23,24] that will allow for aggregating the signatures required for transactions with multiple inputs controlled by the same user.

An alternative approach is given by "Layer 2" solutions, such as the Lightning Network.

Lightning Network

The Lightning Network (LN) [3] is a "Layer 2" solution that allows for the creation of a network of peers above an underlying blockchain that supports the processing of

quick payments between users. It can be theoretically implemented on top of every blockchain, but here we focus on Bitcoin. The LN works as follows: a couple of users open a bidirectional payment channel between them, through a "commitment transaction" published on the blockchain. Every channel has a certain amount of funds locked in, and this value determines its capacity. The amount of funds in a channel constitutes its balance. In the LN, we consider balances associated with edges, not nodes. Once the channel is created, users can send payments to other users without interacting with the blockchain. In this way, payments can quickly be sent between nodes, and transaction fees are not needed (however, in some cases, small fees are still required to forward a payment in the LN). Once users terminate their operations, they can close the payment channel through a "closing transaction" on the underlying blockchain that updates the balances of the two involved parties to reflect the state of the channel. The LN provides several mechanisms, such as Hashed Timelock Contracts (HTLCs) (https://en.bitcoin.it/wiki/Hash_Time_Locked_Contracts, accessed 1 June 2022) to manage uncooperative parties.

A key property of the LN is that it allows routing payments between nodes not directly connected by a payment channel. If a node A is connected to a node B, and node B is connected to node C, A can send a multi-hop payment to C, with B forwarding to C the payment received from A. In this case, B collects some fees, composed of a fixed part (base fee) and a variable part (fee rate) that depends on the size of the payment. Thus, the more payments a node routes, the higher will be its earnings. There can be an arbitrary number of intermediate nodes. In addition, here HTLCs manage scenarios where an intermediate node refuses to forward a payment.

Another feature, introduced to increase the security and the anonymity of the users, is that the distribution of funds in a channel is unknown. That is, from the outside, only the total capacity of a channel is available, and not the distribution of funds at the two ends. Consider the following scenario: a user A opens a channel with B and A locks in 5 and B 2 satoshi, where 1 satoshi = 10^{-8} bitcoin (These are very small quantities that are unlikely to be realistic but are used here only to explain the process); the total capacity of the channel visible from the outside is 5 + 2 = 7, but, from A, we can route towards B at most 5 satoshi, while from B we can route at most 2 satoshi towards A. After, for example, a payment of size 4 from A to B, the total capacity of the channel is unchanged, but the funds distribution is updated: A has 1 satoshi left while B has 6.

The uncertainty of the balance distribution of the channels makes the routing of multi-hop payments difficult since a user needs to try different paths until it succeeds. However, this trial and error process may leak information about the channel distributions, weakening the anonymity property and leading to possible attacks [14]. For these reasons, the routing problem in the LN can be considered as a probabilistic problem. In the next sections, we discuss how the LN can be encoded using (Probabilistic) Logic Programming models, and we apply several techniques to study the routing process, to compute different probability values, and to reason about possible privacy and security issues.

4. Logic Programming Languages

Here, we introduce the basic concepts needed to understand the models we propose in the next section.

4.1. Logic Programming

Logic Programming (LP), initially proposed in 1974 [25], is a powerful formalism to represent domains characterized by complex relationships among the involved entities. Prolog [26] is one of the most famous languages. The basic elements of a Prolog program are *atoms, terms*, and *clauses*. Each clause is composed by a *head* (an atom) and a *body* (a conjunction of atoms or negated atoms, called *literals*) separated by the *neck operator* (denoted with :-). The meaning of a clause is: if the body is true, the head is also true. Variables start with uppercase letters while constants start with lowercase letters. With the symbol _, we denote the anonymous variable, i.e., a variable with no name. If a term or

clause does not contain variables, we call it *ground*. The operation that consists of replacing variables with terms is called *substitution* and it is usually indicated with the Greek letter θ . A substitution that makes a term ground is called *grounding*. If we consider a term t(A,B), and a substitution $\theta = A/a,B/b$ indicating that we replace A with a and B with b, the result of the application of θ to t(A,B), denoted with t θ , is t $\theta = t(a,b)$. In this case, the substitution θ is also grounding since the term, after applying the substitution, does not contain variables.

To clarify the previously introduced concepts, consider the program

The first line contains the atom f(a,b), where a and b are terms. Here, f(a,b) can be considered as a fact since it indicates what is known to be true. The second line represents a clause where the head is q(A) and the body is f(A,b). The number of arguments of a term is called *arity*. The *functor* of a term is the combination of the name and the number of arguments, often compactly indicated with the notation *name/arity*. For this example, the two terms can be indicated with f/2 and q/1. A predicate is a set of clauses with the same functor.

To check whether a formula is true or false, we can ask a Prolog interpreter a *goal* that we also call *query*. In the previous example, we can ask the Prolog interpreter whether q(A) is true. The answer will be yes with the *substitution* A = a. The basic mechanism adopted in Prolog to answer queries is called *SLD resolution*.

We touched here only the surface of LP; for a complete treatment of the field, see [27,28]. Consider now a more involved scenario, as described in Example 1.

Example 1 (Deterministic Path). We can represent a network (graph) using a set of edge/2 facts, as shown in Figure 1a. The first rule of Figure 1a (line 5) states that there is certainly a path between X and X (the source and destination nodes coincide). The second rule (line 6) states that there is a path between X and Z if there is an edge between X and an intermediate node Y and there is a path between Y and Z. For this example, the graph does not contain closed loops and edges are directed. We can ask whether there is a path between node a and node e with the query path (a, e). The answer will be yes twice: the first path passes from node c and the second from node d. Alternatively, we can collect all the possible reachable nodes starting from a by asking path (a, X). In this case, the solutions will be X = a, X = b, X = c, X = e, X = d, X = e. Node e is present twice since it can be reachable from two different paths, as previously shown.

```
1 edge(a,b). edge(b,c).
2 edge(b,d). edge(c,e).
3 edge(d,e).
4
5 path(X,X).
6 path(X,Z):-
7 edge(X,Y),
8 path(Y,Z).
```

(a)

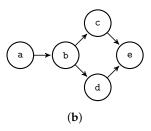


Figure 1. Program and represented graph for Example 1. (**a**) Program for deterministic path finding; (**b**) graph representation.

Logic Programming, despite its expressive power, cannot deal with uncertain data. In this case, we need to adopt Probabilistic Logic Programming (PLP) that we discuss next.

6 of 21

4.2. Probabilistic Logic Programming

Probabilistic Logic Programming (PLP) [4,5] extends Logic Programming by considering uncertain information represented as *probabilistic* facts. There are several existing languages such as ProbLog [29], LPAD [30], and PRISM [31].

A probabilistic fact *f* can be represented using either one of the two following syntaxes:

 $\Pi :: f. \text{ or } f : \Pi.$

where *f* is an atom and $\Pi \in]0,1]$ represents its probability. The notation $\Pi :: f$ is the one adopted in ProbLog [29] while $f : \Pi$ is used in LPADs [30]. For example, the program shown in Figure 2a contains two probabilistic facts: sunny, which is true with probability 0.7, and cloudy, which is true with probability 0.4.

To compute the probability of a query in a probabilistic logic program (a task called *inference*), we need to associate a precise meaning to a program, i.e., we need to choose a semantics for it. One of the most adopted semantics in the context of PLP is the Distribution Semantics (DS) [32]. Following the DS, an *atomic choice* indicates whether a grounding $f\theta$ for a probabilistic fact f is selected. It is usually indicated with the triple (f, θ, k) , where $k \in \{0, 1\}$. If k = 1, the grounding is selected; otherwise, it is not. A consistent set of atomic choices (i.e., a set that does not contains both atomic choices $(f, \theta, 0)$ and $(f, \theta, 1)$) identifies a composite choice κ whose probability $P(\kappa)$ can be computed with the formula

$$P(\kappa) = \prod_{(f_i,\theta,1)} \Pi_i \cdot \prod_{(f_i,\theta,0)} (1 - \Pi_i)$$

because we assume that probabilistic facts are independent. This assumption does not limit the expressive power [4] of the language.

If a composite choice contains an atomic choice for every grounding of every probabilistic fact, it is called *total composite choice* or *selection*. A selection identifies a probabilistic logic program called *world*, obtained by including in the program the facts that correspond to atomic choices with k = 1. The probability of a world is the probability of the corresponding composite choice, and the sum of the probabilities of all the words of a program is equal to 1, so this way of assigning probabilities to worlds defines a probability distribution. Finally, the probability of a *query q*, P(q), can be computed as the sum of the probability of the worlds *w* where the query is true. In formula:

$$P(q) = \sum_{w \models q} P(w)$$

We consider queries composed by conjunctions of ground literals. The program in Figure 2a has 2^2 worlds (two probabilistic facts): the first (w_1) where both sunny and cloudy are true, with an associated probability of $0.7 \times 0.4 = 0.28$; the second (w_2) where sunny is true and cloudy is false, with an associated probability of $0.7 \times (1 - 0.4) = 0.42$; the third (w_3) where sunny is false and cloudy is true, with an associated probability of $(1 - 0.7) \times 0.4 = 0.12$; the fourth (w_4) where both sunny and cloudy are false, with an associated probability of $(1 - 0.7) \times 0.4 = 0.12$; the fourth (w_4) where both sunny and cloudy are false, with an associated probability of $(1 - 0.7) \times (1 - 0.4) = 0.18$. The query dry is true in w_1 , w_2 , and w_3 , and its probability is 0.28 + 0.42 + 0.12 = 0.82. In general, the computation of the probability of a query is a #P-complete task [33] since it involves counting all the possible solutions. To solve inference in practice, a probabilistic logic program can be converted into a different language, through *knowledge compilation* [34], in which the inference is easier. Here, we consider Binary Decision Diagrams (BDDs) as a target for the compilation.

A Binary Decision Diagram (BDD) is a rooted directed graph where each node has two outgoing edges, one associated with 1 (true, usually represented with a solid line), and one associated with 0 (false, usually represented with a dashed line). Terminal nodes can be either 0 or 1. Some BDD packages allow the definition of a third type of edge, the 0-complemented edge, usually represented with a dotted line, with the meaning that the function represented by the child must be complemented. With this third type of edge, the 0 terminal is not needed. The BDD associated with the program shown in Figure 2a is shown in Figure 2b. Starting from a BDD, it is possible to compute the probability of a query with a recursive algorithm [29].



Figure 2. Probabilistic logic program and correspondent BDD representation. (**a**) probabilistic logic program; (**b**) binary decision diagram.

We can now extend the logic program of Example 1 to a probabilistic logic program by considering edges with an associated probability.

Example 2 (Probabilistic Path). *We can attach probabilities to the edge/2 facts of the program shown in Figure 1a. For example:*

0.5::edge(a,b). 0.4::edge(b,c).
 0.6::edge(b,d). 0.7::edge(c,e).
 0.8::edge(d,e).

The clauses for the predicate path/2 are unchanged. Now, all the edges have an associated probability, and thus the routing is probabilistic. Note that probabilistic and deterministic edges may coexist in the same program. We can compute the probability of the query path(a, e) using, for example, PITA [35], obtaining 0.3128.

With systems like cplint [36], it is possible to define *probabilistic clauses*, i.e., clauses with an attached probability, with the syntax:

head : Π : *-body*.

where, as before, *head* is an atom and *body* is a conjunction of literals. $\Pi \in]0,1]$ is the probability associated with the clause. This can be encoded in ProbLog as:

```
\Pi :: f.
head : -body, f.
```

where *f* is an atom whose arguments are all the variables appearing in the rule.

Finally, with *flexible probabilities* [5], it is possible to define facts and clauses whose probabilities are not fixed but are computed during the program execution and may depend on input parameters. For example, in

1 q(A):P:- P is A / 2,

the probability P of q/1 depends on the value of the argument A.

4.3. Probabilistic Abductive Logic Programming

Reasoning under incomplete data are a central task in abduction [37]. In Abductive Logic Programming (ALP), atoms on which we have incomplete information are identified as *abducible*. Moreover, an abductive logic program may also contain *integrity constraints* (ICs) that limit the possible combination of abducibles. The goal is to find the minimal subset (here, we consider minimality in terms of set inclusion, but other alternatives are possible [38]) of abducibles that explains a given query.

ALP inherits the main limitation of LP, namely, the impossibility to reason with uncertain data. Recently, the authors of [39] introduced *Probabilistic Abductive Logic Programs* (PALPs), where PLP is extended with the possibility to define *abducible* facts with the syntax

abducible a.

where *a* is an atom, and probabilistic integrity constraints with the syntax

 Π : *-body*.

where *body* is a conjunction of literals and $\Pi \in]0, 1]$ is the associated probability. The goal is to find the minimal set (in terms of set inclusion) of abducible facts Δ such that the joint probability of the query q and ICs \mathcal{IC} is maximized. In formula,

 $\operatorname{least}(\underset{\Delta}{\operatorname{arg\,max}} P(q, \mathcal{IC} \mid \Delta))$

where

 $least(S) = \{ \Delta \mid \Delta \in S, \nexists \Delta' \in S : \Delta' \subset \Delta \}.$

The function least is needed to remove the sets that yield the maximum joint probability but are not minimal.

Example 3 (Probabilistic abductive logic program). *Consider the following probabilistic abductive logic program:*

```
1 abducible a.
2 abducible b.
3 0.2::p0.
4 0.2::p1.
5 q:- a, p0.
6 q:- b, p1.
7 :- a, b.
```

The first two lines introduce two abducible facts, a and b. The last line represents a deterministic integrity constraint ($\Pi = 1$) imposing that a and b cannot be both true at the same time. Given the query q, the two sets $\Delta_1 = \{a\}$ and $\Delta_2 = \{b\}$ represent the solution of the abductive problem, both yielding a probability of 0.2 for q. Note that, if we remove the integrity constraint, the set $\Delta = \{a, b\}$ would have been the abductive explanation, with $P(q \mid \Delta) = 0.36$, but is forbidden by the IC.

4.4. Probabilistic Optimizable and Probabilistic Reducible Logic Programs

Two recently proposed extensions of PLP are Probabilistic Optimizable Logic Programs (POLP) [40] and Probabilistic Reducible Logic Programs (PRLP) [41]. Starting from the former, POLP extends PLP by adding *optimizable* facts, with the syntax

optimizable $[\Pi_{lb}, \Pi_{ub}] :: a$.

where Π_{lb} and Π_{ub} are respectively the lower and the upper bound ($\Pi_{lb} \in [0, 1], \Pi_{ub} \in [0, 1], \Pi_{lb} < \Pi_{ub}$) for the probability for the fact *a*. The values Π_{lb} and Π_{ub} may be omitted: in this case, they will be 0.001 and 0.999, respectively. The goal is to find the best probability assignments \mathcal{A}^* to optimizable facts to optimize (minimize) an objective function \mathcal{F} under constraints \mathcal{C} , and then compute the probability of a query, in formula

$$\mathcal{A}^* = \operatorname*{arg\,min}_{\mathcal{A}, ext{ subject to } \mathcal{C}} (\mathcal{F} \mid \mathcal{A}).$$

and then compute $P(q \mid A^*)$. If we consider the program introduced in Figure 1 with all the edges defined as optimizable, a possible objective function could be the sum of the

probabilities of all the edges, and a possible constraint could be keeping the probability of reaching e starting from a above a certain threshold.

Example 4 (Probabilistic Optimizable Logic Program). *Consider the following Probabilistic Optimizable Logic Program:*

```
1 optimizable [0.3,0.9]::a.
2 optimizable [0.3,0.9]::b.
3 0.2::p0.
4 0.2::p1.
5 q:- a, p0.
6 q:- b, p1.
```

The first two lines introduce two optimizable facts, a and b, each with a probability range between 0.3 and 0.9. If the goal is to minimize the sum of the probabilities of the two optimizable facts with the constraint that the probability of q must be greater than 0.3, a possible probability assignment for both facts is approximately 0.817, yielding a probability of q of 0.3.

Similarly to POLP, PRLP extends PLP by adding reducible facts with the syntax

reducible $\Pi :: a$.

where *a* is a fact with associated probability $\Pi \in]0,1]$. The value Π may be omitted. The goal is to find the subset with minimal cardinality \mathcal{R}^* of reducible facts \mathcal{R} such that the imposed constraints \mathcal{C} are not violated. In the formula:

$$\mathcal{R}^* = rgmin_{R\subseteq \mathcal{R}, ext{ subject to } \mathcal{C}} |R|.$$

If we consider again the program discussed in Example 1 with all the edges defined as reducible, a possible constraint could be keeping the probability of reaching e starting from a above a certain threshold while removing as may edge facts as possible.

The difference between POLP and PRLP is that, in the former, the probability of the probabilistic fact can be set in the specified range, while, in the latter, the probability of the reducible facts is fixed, but reducible facts can be removed from the program (by setting their probability to 0).

Example 5 (Probabilistic Reducible Logic Program). *Consider the following Probabilistic Reducible Logic Program:*

```
1 reducible 0.8::a.
2 reducible 0.7::b.
3 0.2::p0.
4 0.2::p1.
5 q:- a, p0.
6 q:- b, p1.
```

The first two lines introduce two reducible facts, a and b, with an associated probability of 0.8 and 0.7, respectively. If the goal is to keep the probability of q above 0.15, the reducible fact b can be removed from the program: in this case, the probability of q becomes 0.16.

In the next section, we show how to adapt these models to describe and study the LN.

5. Lightning Network Models

The LN can be easily represented as a graph using the Prolog language [16]. We focus here on a directed graph representation, but the discussed models can be easily extended to consider an undirected graph. Following [15,17], we consider a uniform distribution for the funds in a channel (i.e., its capacity) c and define the *channel success probability*

(denoted as P(c)) as the probability that a payment of size *S* passes through a channel of capacity *C* between two nodes. In formula, P(c) = (C - S)/C if C > 0 and C > S, 0 otherwise. For example, for a payment of size S = 10 and a channel *c* of capacity C = 100, the success probability P(c) is P(c) = (100 - 10)/100 = 90/100 = 0.9. It is difficult to make further assumptions on the distribution since; as already discussed in previous sections, it is unknown. Moreover, a payment can be split across multiple channels. Given a path that connects two nodes, the *path success probability* (PSP) [15] is defined as the product of the channel success probabilities of the involved edges. We will use channel and edge interchangeably, both to identify a payment channel between two nodes.

Example 6 (Computing the path success probability with a Logic Programming model). *In* [16], *the authors represent each channel of the LN with a Prolog fact of the form*

1 edge(Source,Dest,Capacity).

We can leverage this notation and easily adapt the model shown in Figure 1a to compute the path success probability, by adding an additional argument representing the capacity associated with the edge/2 facts, as in [16]. To obtain the path success probability for a given path and a given payment size, the whole program of Figure 1a can be modified as follows:

```
1
   edge(a,b,10). edge(b,c,10).
 2
   edge(b,d,10). edge(c,e,10).
 3
   edge(d, e, 10).
 4
 5
   channelSuccessProbability(Size,Capacity,ChProb):-
 6
   Capacity >= Size,
7
   ChProb is (Capacity - Size) / Capacity.
8
9
   path(Node, Node, _, [Node], P, P).
10
   path(Source,Dest,PaymentSize,[Source|T],AccProb,Prob):-
11
   edge(Source, Intermediate, Cap),
12
   channelSuccessProbability(PaymentSize,Cap,ChProb),
13
   AccProb1 is AccProb * ChProb,
14
   path(Intermediate,Dest,PaymentSize,T,AccProb1,Prob).
```

The network has the structure depicted in Figure 1b and, for simplicity, we set the total capacity for all the channels to 10. The arguments of path/6 are the following: in path (Source, -Destination, PaymentSize, NodesInPath, InitialProbability, FinalProbability), Source is the source node, Destination is the destination node, and PaymentSize is the size of the payment that should be routed from Source to Destination; Nodes InPath is a list containing the nodes encountered in a path, InitialProbability is an accumulator for the probability (that starts from 1), and FinalProbability is the computed path success probability. In the first clause for path/6 (line 9), the source and destination nodes (Node) coincide, the list of nodes contains only one the current node Node, and the path success probability is the probability P accumulated so far. Logic programming predicates are often recursive: in this example, the second clause for the path/6 predicate is the general case while the first is the base case (a path is found). The path/6 predicate works as follows: first, it checks whether there is an edge between the current node Source and an intermediate node Intermediate (line 11). The predicate channelSuccessProbability/3 checks whether the capacity Capacity of the selected channel is sufficient to route a payment of size Size (line 6) and then computes the channel success probability ChProb. After this, the computed path probability is updated to account for the current value (line 13). Finally, the predicate is recursively called to find a path that connects the intermediate node Intermediate and the destination Dest.

If we consider a payment of size 2, there are two possible paths from a to e, with an associated probability of $((10-2)/10)^3 = 0.512$ each. We can retrieve these by asking the query path(a, e, 2, Path, 1, Prob). We can likewise collect all the paths and associated probabilities in a list using the standard Prolog predicate findall/3:

1 findall([Path,Prob],path(a,e,2,Path,1,Prob),LP).

Moreover, by retrieving all the possible paths, it is easy to find the path that gives the maximum probability.

The computation of the PSP is straightforward since it considers only one path at the time, and the probability of a path is the product of the probabilities associated with all the involved edges. However, if we compute the probability to *reach* e starting from a, we get 0.69632 since both paths could route the payment.

In this paper, we focus on a different task than the computation of the PSP: the main goal is to provide models to reason about the probability of existence of a path that we call path existence probability (PEP), between two nodes. As already discussed, edges in the LN can be considered as probabilistic, with an associated probability that depends on the size of the payment: if we consider a uniform distribution for the funds in a channel, payments with a small size (in terms of transferred funds) have higher probability to pass through an edge. To better see the difference between PSP and PEP, consider again the graph shown in Figure 1b: if we fix the payment size such that every edge has an associated probability of 0.5, the PSP of both paths between a and e is $0.5^3 = 0.125$. However, the PEP between a and e is 0.21875 (given by, in compact form, $0.5 \times (0.25 + 0.25 - 0.25^2)$) and thus greater than the PSP of every individual path since both paths may route the same amount. This may be useful information in the context of Multi Path Payments, where payments are split and routed through multiple channels or in the case we try to route multiple times simultaneously the same amount. In these scenarios, the PEP represents the probability that at least one of the payments succeeds. Overall, the PEP is an upper bound for the PSP: if there is only one path between two nodes, the PEP coincides with the PSP; otherwise, it is greater since it considers multiple paths together, and not only one. Finally, the computation of the PEP is more complex than the computation of the PSP since we cannot simply multiply the probability of the edges and sum the results. We now show a possible model to compute the PEP.

To account for the uncertainty distribution of the funds, we extend the previously discussed facts and predicates. First, we define a new probabilistic predicate connected/3 whose probability is defined using flexible probabilities. Its structure is:

- 1 connected(Source,Destination,Size):P:-
- 2 edge(Source,Destination,Capacity),
- 3 channelSuccessProbability(Size,Capacity,P).

where P is the associated probability computed with the channelSuccessProbability/3 predicate of Example 6. The definition of the path/2 predicate shown in Figure 1a is modified in:

```
1 path(X,X,_).
2 path(X,Y,Size):-
3 connected(X,Z,Size),
4 path(Z,Y,Size).
```

If we consider again the network of Figure 1a where, for simplicity, every edge has an associated capacity of 10, we can compute with PITA [35] the probability of a path (PEP) between a and e that can route a payment of size 5 with the query path(a,e,5), obtaining 0.21875. If we try to route instead a payment of size 7, with the query path(a,e,7), we obtain 0.05157, a smaller value.

We further extend the model to consider intermittent nodes, representing a scenario where the routing of a payment through multiple edges may fail due to inactive nodes. To account for this, we can add a probabilistic fact

1 p::active(_).

where p is a fixed number in]0, 1]. As before, we can adapt this fact to consider different probabilities for different nodes, by using flexible probabilities. The connected/3 predicate is further extended as

```
1 connected(Source,Destination,Size):P:-
```

```
2 edge(Source,Destination,Capacity),
```

```
3 active(Destination),
```

4 channelSuccessProbability(Size,Capacity,P).

If we set the probability of active to 0.99, the probability of successful routing reduces: P(path(a,e,5)) = 0.21255 and P(path(a,e,7)) = 0.05006.

Finally, these predicates do not set a limit on the length of the path between two nodes. In multi-hop routing, every intermediate node between the source and the destination collects a fee. This implies that longer paths are more expensive than shorter paths. However, according to [8], the average shortest path between two nodes is less than three steps. Here, we set the maximum length of a path to 5, to consider multiple non optimal (in terms of number intermediates nodes) paths. Longer paths have a lower associated success probability and thus provide a smaller contribution. Moreover, each additional step requires paying fees to intermediate nodes, so longer paths are also more expensive. We can easily set a limit on the length of the path by modifying the path/3 predicate, as shown in Example 7.

Example 7 (Computation of the PEP between two nodes by considering only paths with a fixed maximum length). With the following program, it is possible to compute the probability of a path of length at most NMaxSteps that can route a payment of size Size between two nodes X and Y.

```
1
   channelSuccessProbability(Size,Capacity,Probability):-
2
   Capacity >= Size,
3
  Probability is (Capacity - Size) / Capacity.
4
5
   connected (Source, Destination, Size):P:-
   edge(Source, Destination, Capacity),
6
7
   active(Destination),
   channelSuccessProbability(Size,Capacity,P).
8
9
10
  0.99::active(_).
11
12 path(X,X,_,_,_).
13 path(X,Y,Size,NMaxSteps,NSteps):-
14 NSteps < NMaxSteps,
15 connected(X,Z,Size),
16 N1 is NSteps + 1,
17
  path(Z,Y,Size,NMaxSteps,N1).
```

The path/5 predicate counts the number NSteps of encountered edges and compares it against the maximum number NMaxSteps of allowed steps. For example, if we add the following edge/3 facts

1 edge(a,b,10). edge(b,c,10). edge(c,e,10). 2 edge(b,d,10). edge(d,f,10). edge(f,e,10).

we can compute the probability of routing a payment of size 5 between a and e by considering only the paths with length at most 3 with path(a, e, 5, 3, 0), obtaining 0.12128 (one of the two possible paths is discarded). However, if we set the maximum length to 4, the probability of the query path(a, e, 5, 4, 0) is 0.166465. For this example, if the maximum length is greater than 4, the probability does not increase.

5.1. Abductive Model

Abduction is a reasoning strategy applicable in scenarios with incomplete information. The proposal discussed in Section 4.3 integrates abduction with uncertainty and makes

it suitable to model the LN. For example, during the computation of the PEP, a user can impose that some edges must not be considered together. Moreover, there can be edges not publicly advertised. These two situations can be modelled with abducible facts and integrity constraints.

Let us consider the model shown in Example 7, with active probability set to 1. We can denote some edges as abducibles and insert an integrity constraint, in this way:

```
1 abducible edge(a,b,10). edge(b,c,8).
2 abducible edge(c,e,10). edge(b,d,3). edge(d,e,10).
3 :- edge(a,b,10), edge(c,e,10).
```

The network is the one depicted in Figure 1b. The (deterministic) integrity constraint states that the edges between a and b and c and e cannot be selected at the same time. With this program, the set of abducibles that maximizes the joint probability of the query path(a,e,2,5,0) and the constraint is $\{edge(a,b,10)\}$, which yields a probability of 0.2133. If we associate a probability of, for example, 0.3, to the constraint, indicating that we are unsure about the information it provides, we get the set $\{edge(a,b,10),edge(c,e,10)\}$, yielding a probability of 0.3957. From a user perspective, identifying the most important edges can be of interest since he/she may decide whether to insert more connections to provide possible alternatives in case of attacks or nodes that decide to not forward a payment. From an attacker perspective, he/she can identify the most important edges for a given target node and try to block them, for example, with "lockdown attacks" [12].

Note that, with this model, we can insert the constraint := e(A,B), e(A,C), $B \geq C$, imposing that there must not be two edges that share the same source node and set all the edges as abducible to compute the PSP. However, this constraint is computationally very expensive since it requires the generation of all the possible triples of nodes.

5.2. Optimizable Model

In our models, the funds locked in an edge directly characterize its probability, once the payment is fixed. Thus, with POLP, we can impose some constraints and consequently set the probabilities (and thus the funds) of the channels to target an objective function.

We start from the model shown in Example 7, but we set some of the edge/3 facts related to nodes as optimizable. Consider the following edges:

```
1 edge(a,b,10). edge(b,c,8). edge(c,e,10).
2 optimizable edge(b,d,3). optimizable edge(d,e,10).
```

The last two are optimizable and their probability can be set. The probability of the active/1 facts is set to 1. Suppose that the goal is to optimize the probability of the query path(a,e,2,5,0). The objective function requires minimizing the sum of the probabilities of edge (b,d,3) and edge (d,e,10) (i.e., the objective function is P(edge (b,d,3)) + P(edge(d,e,10))). At the same time, the probabilities of the two optimizable facts must be close (for example, with a difference less than 0.1). Furthermore, the probability of the query path(a,e,2,5,0) should be above or equal to 0.5. With all the edge/3 facts deterministic, the probability of the query is 0.565. The solution of the optimizable problem consists of assigning probability 0.4841 to both optimizable facts. As discussed before, the channel success probability P(c) is given by P(c) = (C - S)/C, where C is the capacity of the channel and S is the size of the payment. By considering some of the edge/3 facts as optimizable, we assign to them a second probability value, call it $P^*(c)$, that will be computed with the model. We can use this new value to find the optimal capacity C^* of a channel by solving the following equation in terms of C^* : $P(c) \cdot P^*(c) = (C^* - S)/C^*$. In this way, we get $C^* = S/(1 - P(c) \cdot P^*(c))$. For this example, the new funds will be $2/(1 - ((3 - 2)/3) \times 0.4841) = 2.3849$ for the edge between b and d and $2/(1 - ((10-2)/10) \times 0.4841) = 3.264$ for the edge between d and e, obtaining a probability of 0.5 for the query.

With this model, it is possible to compute the optimal amount of funds to associate to edges. Moreover, if we consider instead the active/1 facts as optimizable, we can compute the optimal probability to accept or reject a payment while guaranteeing, at the same time, some probability bounds for certain paths. From the perspective of a node, this may be useful to prevent, for example, a possible subsequent imbalance in the distribution of funds in the involved channels. An imbalance in a channel requires the adoption of some mechanisms such as "rebalancing" to restore its funds to one of the two ends. Moreover, if a channel is unbalanced, a node may not be able to route payments through it, possibly reducing its earnings, and this can be a possible target for an attacker.

5.3. Reducible Model

With PRLPs, as discussed in Section 4.4, some facts are considered "reducible" and removed from the program. The goal is to minimize the number of reducible facts kept in the program while ensuring the validity of some constraints. These types of programs can be used, for example, to spot the nodes and edges that provide a substantial contribution in the routing, or, on the other hand, nodes that can be ignored. For example, if we want to perform some analyses on certain nodes, we can first apply this model to identify the essential edges and then focus on the remaining ones, greatly simplifying and reducing the size of the considered graph. Moreover, this model can be applied as a pre-processing step for the routing of a payment or for locating the best position for a possible new connection. In this last case, we can add some edges to the LN model, with different capacities and that connect different source destination couples. Then, we can set a target probability of a successful routing, remove the not needed edges, and create only the identified ones on the real LN.

To illustrate this, we keep the model shown in Example 7 but we consider all the edges as reducibles. For example, consider the program

```
1 reducible edge(a,b,10). reducible edge(b,c,8).
2 reducible edge(c,e,10). reducible edge(b,d,3).
3 reducible edge(d,e,10).
```

representing Figure 1b. We may impose that the probability of reaching e from a must be greater than 0.4. With all the facts included, and the probability of the active/1 facts set to 1, the probability of the query path(a,e,2,5,0) is 0.5653. However, by removing edge(b,d,3), we obtain a probability for the same query of 0.48, satisfying the constraint. Thus, the identified edge can be removed. From an attacker perspective, this can be interesting since he/she can identify the edges that a target user must preserve to route a payment of a given size, and consequently try to attack them, to disclose, for example, the balance distribution in the edges.

6. Experiments

We perform multiple experiments on a computer with Intel[®] Xeon[®] E5-2630v3 running at 2.40 GHz to illustrate some possible statistics obtainable with our models.

Following previous results [8,10], the Lightning Network can be considered as a *small-world* and *scale-free network* [42] network since there are a few nodes with a high degree and many nodes with a low degree. Thus, for every experiment, we generated 50 random network structures (i.e., random edge/3 facts) using the method scale_free_graph from the "networkx" Python package [43,44] and averaged the results. We used the default parameters for the generation of the networks: α , the probability for adding a new node connected to a randomly existing node according to the in degree distribution, set to 0.41, β , the probability for adding a new node connected to a randomly existing node connected to an existing randomly chosen node according to the out-degree distribution, set to 0.05. The biases for choosing nodes from in-degree and out-degree distribution are, respectively, set to 0.2 and 0. We discarded the edges with the same source and destination. The average number of edges for every experiment is shown in Tables 1 and 2.

Size	Abductive	Size	PEP
5	6.6	10	31.68
6	8.5	15	53.96
7	3.22	20	72.84
8	13.12	25	94.12
9	14.02	30	114.96
10	16.44	35	136.08
11	18.64	40	156.44
12	20.44	45	173.12
13	21.64	50	194.36
14	24.58	55	220.2
15	26.88	60	238.4
16	28.52	65	263.72
17	31.34	70	281.68
18	32.58	75	306.04
19	34.16	80	328.04
-	-	85	351.2
-	-	90	363.84
-	-	95	397.44

Table 1. Average number of total edges for the path existence probability and abductive experiments.

Table 2. Average number of total edges for the optimizable and reducible experiments.

Size	Optimizable	Reducible
5	6.62	6.64
6	8.66	8.52
7	10.44	9.9
8	12.2	12.38
9	13.64	14.64
10	16.24	15.74

We can likewise test our approach on the real Lightning Network, by taking a snapshot of it. However, the LN is in continuous change: results computed on a snapshot can be obsolete in a few weeks, even days. Moreover, since we select random source and destination nodes with distance at most 5, we will likely get a lot of disconnected pairs. The selected source–destination pair changes for every instance and every payment size. Finally, our models do not aim to perform (even if they can) an analysis of the whole LN; rather, the goal is to see how the discussed models can be applied to provide some indications regarding small subsets, since users are usually interested in contacting a small group of nodes, and it is unlikely that they will interact with all the nodes in the network.

We consider a directed graph where nodes are indexed with whole numbers and, for each fact of the form edge (A,B,Capacity), B > A, to ensure acyclicity. To associate capacities to edges, we selected random capacities from a snapshot of the LN from the 12 April 2021 [17] composed of 14,734 nodes and 44,349 channels. In this snapshot, approximately 80% of edges have less than the average capacity (2,837,035 satoshi), 72% have less than half of the average capacity, and 59% have less than a quarter of the average capacity. We tested the routing of payments of sizes 4651, 11,629, 22,258, 46,516, and 116,296 satoshi, which correspond, at the moment of writing, to approximately 2, 5, 10, 20, and 50 dollars, between 10 random pairs of nodes for every experiment. The paths go from A to B, with B > A to account for the order imposed in the generation of the edges. Note that, as in the real LN, there can be nodes connected by multiple edges.

For all the experiments, first we selected two random connected nodes that can route a payment of a certain size, i.e., connected by a path where all the edges have total capacity greater than the payment size. Then, we apply the considered model. In this way, we avoid reasoning on nodes that, even if connected, cannot route the desired amount. We do this because, if there is not a path between two nodes, clearly the probability is 0, so there is no reason to attempt a payment.

For the path existence probability experiments, we generated random network structures with a size (number of nodes) from 10 up to 100 with step 10. We plot how the PEP varies by increasing the number of nodes (and thus edges) in the networks and by increasing the payment size. We consider the same networks first with all the nodes always active (active probability set to 1) and then with an active probability of 0.95. From the results shown in Figure 3, the PEP increasingly varies when the number of existing nodes and the size of the payments increases. This may happen because channels with a total capacity close to the payment size have a small probability to route the payment. The results on networks where each node has an active probability of 0.95 present a similar behaviour to the ones obtained with nodes always active, with a difference of at most 10% in the path existence probability.

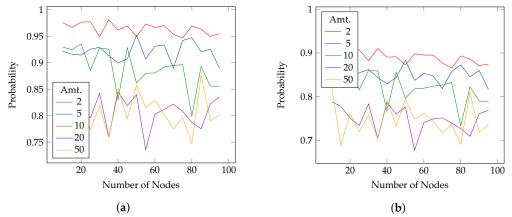


Figure 3. Results for PEP experiment for nodes with active probability 1 and 0.95. Different lines represent different payment sizes. (a) results for the PEP experiment with active probability set to 1; (b) results for the PEP experiment with active probability set to 0.95.

For the abductive and optimizable models, we generated random network structures with a size (number of nodes) from 5 up to 20 with step 1. For reducible models, the network size varies between 5 and 10.

For the abductive model experiments, we randomly set half of the total edges of the networks as abducibles and insert a number of constraints equal to one quarter of the total number of edges. These constraints are deterministic and encode the incompatibility of a random pair of abducible edges each. The plots of Figure 4a,b show respectively the variation of the PEP and of the ratio between the selected abducibles and the total abducibles involved in the computation, with an increasing number of nodes (and thus of edges) and an increasing payment size. The active probability is set to 1. The variation of the PEP, as for the previous experiments, increases by increasing the payment size. However, the number of selected abducibles to maximize the PEP decreases as the number of nodes and edges increase, meaning that few nodes are involved in the routing process. This variation is similar for all the five amounts tested. For both this and the previous experiment, there are several jumps in the computed probability values. These jumps are more evident for bigger amounts, thus indicating that the choice of the payment size and the existing connection is crucial.

For the optimizable experiments, we consider all edges as optimizable, with probability ranges between 0.001 and 0.999. The goal is to minimize the sum of the probabilities of the edges while, at the same time, keeping the probability of path between two random pairs above 0.6, 0.7 (Figure 5) 0.8, 0.9 (Figure 6). The source–destination pair is the same for the four thresholds but changes for every instance and payment size. The figures show, on the *y*-axis, the average number of edges involved in the optimization (i.e., with probability different from the lower bound 0.001), and on the *x*-axis the number of nodes. In each figure,

there are five plots, representing different payment size. For all, the active probability is set to 1. Results are similar for all the payment sizes and indicate that usually the average number of involved edges is between 1.4 and 1.6 and, at most, two edges are needed to reach the desired probability. When the probability threshold increases, the number of edges slightly increases but not drastically.

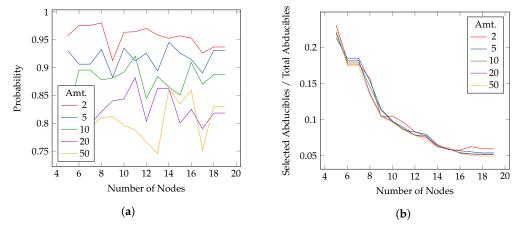
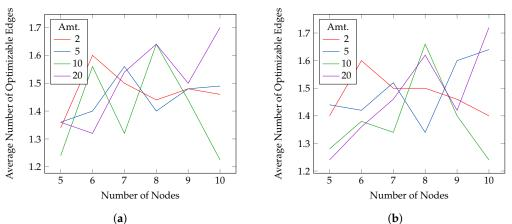


Figure 4. Results for abductive experiments. Different lines represent different payment sizes Amt. (a) variation of the PEP by increasing the number of nodes; (b) variation of the ratio between selected abducibles to maximize the PEP and total abducibles by increasing the number of nodes.



(b)

Figure 5. Results for optimizable experiments with PEP > 0.6 and PEP > 0.7 for different payment sizes. (a) results for PEP > 0.6; (b) results for PEP > 0.7.

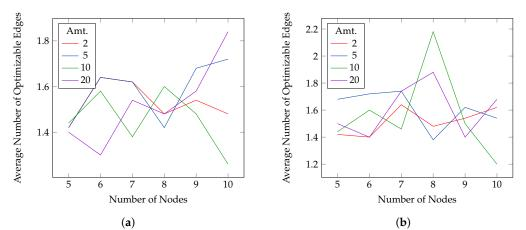


Figure 6. Results for optimizable experiments with PEP > 0.8 and PEP > 0.9 for different payment sizes. (a) results for PEP > 0.8; (b) results for PEP > 0.9.

For the reducible experiments, we set all edges as reducible. The goal is to remove as many edges as possible while keeping the PEP between two random nodes above 0.6, 0.7 (Figure 7) 0.8, 0.9 (Figure 8). As for the optimizable experiment, the source–destination pair is the same for the four thresholds but changes for every instance and payment size. We chose the approximate algorithm. The figures show, on the *y*-axis, the average number of removed edges and on the *x*-axis the number of nodes in the network. For all, the active probability is set to 1. In this case, the number of selected edges is small with respect to the number of nodes, and it is usually bounded between 1.5 and 3. The results are similar for all the thresholds, but, in general, smaller payments allow for removing more edges.

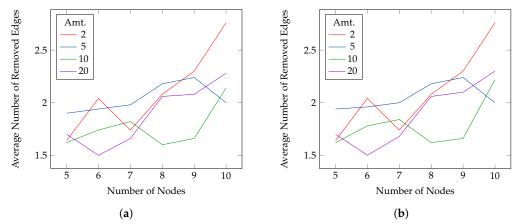


Figure 7. Results for reducible experiments with PEP > 0.6 and PEP > 0.7 for different payment sizes. (a) results for PEP > 0.6; (b) results for PEP > 0.7.

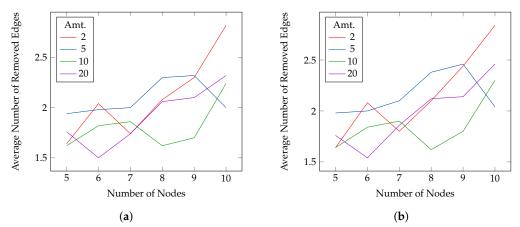


Figure 8. Results for reducible experiments with PEP > 0.8 and PEP > 0.9 for different payment sizes. (a) results for PEP > 0.8; (b) results for PEP > 0.9.

7. Conclusions

In this paper, we propose multiple models based on Probabilistic Logic Programming to study the existence of a path between two random nodes in the Lightning Network. Starting from a logic model, we extend it to consider an unknown distribution of channels funds and intermittent nodes. In a second model, we leverage Probabilistic Abductive Logic Programming to consider incomplete information about the presence of connections. A third proposed model shows how Probabilistic Optimizable Logic Programs may help to identify the optimal amount of funds to lock into a channel. Finally, with a fourth model, we apply Probabilistic Reducible Logic Programs to spot the most crucial edges during a routing process. We show how users can gather knowledge of some properties from the models by testing them on random networks with structures similar to the LN.

As future work, we plan to extend the proposed models to consider also more complex probability distributions and test different routing algorithms.

Author Contributions: Conceptualization, D.A.; methodology, D.A.; software, D.A.; validation, D.A. and F.R.; formal analysis, D.A.; investigation, D.A.; resources, F.R.; data curation, D.A.; writing—original draft preparation, D.A.; writing—review and editing, D.A. and F.R.; visualization, D.A. and F.R.; supervision, F.R.; project administration, F.R.; funding acquisition, F.R. All authors have read and agreed to the published version of the manuscript.

Funding: This research was partly supported by TAILOR, a project funded by EU Horizon 2020 research and innovation programme under GA No. 952215 and by the "National Group of Computing Science (GNCS-INDAM)".

Institutional Review Board Statement: Not applicable.

Informed Consent Statement: Not applicable.

Data Availability Statement: Code and datasets used in this paper can be found at https://bitbucket. org/machinelearningunife/ln_plp_models/src/master/, accessed 1 June 2022.

Conflicts of Interest: The authors declare no conflict of interest.

Abbreviations

The following abbreviations are used in this manuscript:

- ALP Abductive Logic Programming
- BDD Binary Decision Diagram
- DS Distribution Semantics
- HTLC Hashed Timelock Contract
- IC Integrity Constraint
- LN Lightning Network
- LP Logic Programming
- PALP Probabilistic Abductive Logic Program
- PEP Path Existence Probability
- PLP Probabilistic Logic Programming
- POLP Probabilistic Optimizable Logic Programs
- PRLP Probabilistic Reducible Logic Programs
- PSP Path Success Probability

References

- 1. Nakamoto, S. Bitcoin: A Peer-to-Peer Electronic Cash System. 2008. Available online: https://bitcoin.org/bitcoin.pdf (accessed on 20 October 2021).
- Chaudhry, N.; Yousaf, M. Consensus Algorithms in Blockchain: Comparative Analysis, Challenges and Opportunities. In Proceedings of the 12th International Conference on Open Source Systems and Technologies (ICOSST), Lahore, Pakistan, 19–21 December 2018; pp. 54–63. [CrossRef]
- 3. Poon, J.; Dryja, T. The Bitcoin Lightning Network: Scalable Off-Chain Instant Payments. 2016. Available online: https://lightning.network/lightning-network-paper.pdf (accessed on 1 June 2022).
- 4. Riguzzi, F. Foundations of Probabilistic Logic Programming: Languages, Semantics, Inference and Learning; River Publishers: Gistrup, Denmark, 2018.
- 5. De Raedt, L.; Kimmig, A. Probabilistic (Logic) Programming Concepts. Mach. Learn. 2015, 100, 5–47. [CrossRef]
- 6. Azzolini, D.; Riguzzi, F.; Lamma, E. Studying Transaction Fees in the Bitcoin Blockchain with Probabilistic Logic Programming. *Information* **2019**, *10*, 335. [CrossRef]
- Azzolini, D.; Riguzzi, F.; Lamma, E. A Semantics for Hybrid Probabilistic Logic Programs with Function Symbols. *Artif. Intell.* 2021, 294, 103452. [CrossRef]
- 8. Seres, I.; Gulyás, L.; Nagy, D.; Burcsi, P. Topological Analysis of Bitcoin's Lightning Network. In *Mathematical Research for Blockchain Economy*; Springer: Berlin/Heidelberg, Germany, 2020; pp. 1–12. [CrossRef]
- Martinazzi, S. The evolution of Lightning Network's Topology during its first year and the influence over its core values. *arXiv* 2019, arXiv:1902.07307.
- Rohrer, E.; Malliaris, J.; Tschorsch, F. Discharged Payment Channels: Quantifying the Lightning Network's Resilience to Topology-Based Attacks. In Proceedings of the 2019 IEEE European Symposium on Security and Privacy Workshops (EuroS&PW), Stockholm, Sweden, 17–19 June 2019; IEEE: Piscataway, NJ, USA, 2019; pp. 347–356. [CrossRef]
- 11. Tochner, S.; Schmid, S.; Zohar, A. Hijacking Routes in Payment Channel Networks: A Predictability Tradeoff. *arXiv* 2019, arXiv:1909.06890.

- Pérez-Solà, C.; Ranchal-Pedrosa, A.; Herrera-Joancomartí, J.; Navarro-Arribas, G.; García-Alfaro, J. LockDown: Balance Availability Attack Against Lightning Network Channels. In Proceedings of the Financial Cryptography and Data Security—24th International Conference, FC 2020, Kota Kinabalu, Malaysia, 10–14 February 2020; Bonneau, J., Heninger, N., Eds.; Revised Selected Papers; Springer: Berlin/Heidelberg, Germany, 2020; Volume 12059, pp. 245–263. [CrossRef]
- 13. Kumble, S.P.; Epema, D.; Roos, S. How Lightning's Routing Diminishes Its Anonymity. In Proceedings of the 16th International Conference on Availability, Reliability and Security, Vienna, Austria, 17–20 August 2021; Association for Computing Machinery: New York, NY, USA, 2021. [CrossRef]
- Herrera-Joancomartí, J.; Navarro-Arribas, G.; Ranchal-Pedrosa, A.; Pérez-Solà, C.; Garcia-Alfaro, J. On the Difficulty of Hiding the Balance of Lightning Network Channels. In Proceedings of the 2019 ACM Asia Conference on Computer and Communications Security, Auckland, New Zeland, 7–12 July 2019; Association for Computing Machinery: New York, NY, USA, 2019; pp. 602–612. [CrossRef]
- 15. Pickhardt, R.; Tikhomirov, S.; Biryukov, A.; Nowostawski, M. Security and Privacy of Lightning Network Payments with Uncertain Channel Balances. *arXiv* 2021, arXiv:2103.08576.
- Azzolini, D.; Bellodi, E.; Brancaleoni, A.; Riguzzi, F.; Lamma, E. Modeling Bitcoin Lightning Network by Logic Programming. In Proceedings of the 36th International Conference on Logic Programming (Technical Communications), Rende, Italy, 18–24 September 2020; Ricca, F., Russo, A., Greco, S., Leone, N., Artikis, A., Friedrich, G., Fodor, P., Kimmig, A., Lisi, F., Maratea, M., et al., Eds.; Open Publishing Association: Waterloo, Australia, 2020; pp. 258–260. [CrossRef]
- Azzolini, D.; Riguzzi, F.; Bellodi, E.; Lamma, E. A Probabilistic Logic Model of Lightning Network. In Proceedings of the Business Information Systems Workshops, Virtual Event, 14–17 June 2021; Abramowicz, W., Auer, S., Stróżyna, M., Eds.; Lecture Notes in Business Information Processing (LNBIP); Springer: Cham, Switzerland, 2022; pp. 321–333. [CrossRef]
- 18. Bartolucci, S.; Caccioli, F.; Vivo, P. A percolation model for the emergence of the Bitcoin Lightning Network. *Sci. Rep.* **2020**, *10*, 4488. [CrossRef] [PubMed]
- Callaway, D.S.; Newman, M.E.J.; Strogatz, S.H.; Watts, D.J. Network Robustness and Fragility: Percolation on Random Graphs. *Phys. Rev. Lett.* 2000, *85*, 5468–5471. [CrossRef] [PubMed]
- 20. Béres, F.; Seres, I.A.; Benczúr, A.A. A Cryptoeconomic Traffic Analysis of Bitcoins Lightning Network. *arXiv* 2019, arXiv:1911.09432.
- 21. Varma, S.M.; Maguluri, S.T. Throughput Optimal Routing in Blockchain-Based Payment Systems. *IEEE Trans. Control. Netw. Syst.* 2021, *8*, 1859–1868. [CrossRef]
- Azzolini, D.; Riguzzi, F.; Lamma, E.; Bellodi, E.; Zese, R. Modeling Bitcoin Protocols with Probabilistic Logic Programming. In Proceedings of the 5th International Workshop on Probabilistic Logic Programming, PLP 2018, Co-Located with the 28th International Conference on Inductive Logic Programming (ILP 2018), Ferrara, Italy, 1 September 2018; Volume 2219, pp. 49–61.
 Column C.D. Efficiency and the statement of the sta
- 23. Schnorr, C.P. Efficient signature generation by smart cards. J. Cryptol. 1991, 4, 161–174. [CrossRef]
- Maxwell, G.; Poelstra, A.; Seurin, Y.; Wuille, P. Simple Schnorr multi-signatures with applications to Bitcoin. *Des. Codes Cryptogr.* 2019, 87, 2139–2164. [CrossRef]
- Kowalski, R.A. Predicate Logic as Programming Language. In Proceedings of the IFIP Congress, Stockholm, Sweden, 5–10 August 1974; pp. 569–574.
- Colmerauer, A.; Kanoui, H.; Pasero, R.; Roussel, P. Un Systeme de Communication Homme-Machine en Français; Technical Report; Groupe de Recherche en Intelligence Artificielle, Université d'Aix-Marseille: Marseille, France, 1973.
- 27. Sterling, L.; Shapiro, E. *The Art of Prolog: Advanced Programming Techniques*; Logic Programming; MIT Press: Cambridge, MA, USA, 1994.
- 28. Lloyd, J.W. Foundations of Logic Programming, 2nd ed.; Springer: Berlin/Heidelberg, Germany, 1987.
- De Raedt, L.; Kimmig, A.; Toivonen, H. ProbLog: A Probabilistic Prolog and Its Application in Link Discovery. In Proceedings of the 20th International Joint Conference on Artificial Intelligence (IJCAI 2007), Hyderabad, India, 6–12 January 2007; Veloso, M.M., Ed.; AAAI Press/IJCAI: Palo Alto, CA, USA, 2007; Volume 7, pp. 2462–2467.
- Vennekens, J.; Verbaeten, S.; Bruynooghe, M. Logic Programs With Annotated Disjunctions. In Proceedings of the 20th International Conference on Logic Programming (ICLP 2004), Saint-Malo, France, 6–10 September 2004; Demoen, B., Lifschitz, V., Eds.; Lecture Notes in Computer Science; Springer: Berlin/Heidelberg, Germany, 2004; Volume 3131, pp. 431–445. [CrossRef]
- Sato, T. A Statistical Learning Method for Logic Programs with Distribution Semantics. In Proceedings of the Logic Programming: Twelfth International Conference on Logic Programming, Tokyo, Japan, 13–16 June 1995; Sterling, L., Ed.; MIT Press: Cambridge, MA, USA, 1995; pp. 715–729. [CrossRef]
- Sato, T.; Kameya, Y. PRISM: A language for symbolic-statistical modeling. In Proceedings of the 15th International Joint Conference on Artificial Intelligence (IJCAI 1997), Aichi, Japan, 23–29 August 1997; Volume 97, pp. 1330–1339.
- Koller, D.; Friedman, N. Probabilistic Graphical Models: Principles and Techniques; Adaptive Computation and Machine Learning; MIT Press: Cambridge, MA, USA, 2009.
- 34. Darwiche, A.; Marquis, P. A Knowledge Compilation Map. J. Artif. Intell. Res. 2002, 17, 229–264. [CrossRef]
- Riguzzi, F.; Swift, T. The PITA System: Tabling and Answer Subsumption for Reasoning under Uncertainty. *Theor. Pract. Log.* Prog. 2011, 11, 433–449. [CrossRef]
- 36. Riguzzi, F.; Bellodi, E.; Lamma, E.; Zese, R.; Cota, G. Probabilistic Logic Programming on the Web. *Softw. Pract. Exper.* **2016**, 46, 1381–1396. [CrossRef]

- Kakas, A.C.; Mancarella, P. Abductive logic programming. In Proceedings of the NACLP Workshop on Non-Monotonic Reasoning and Logic Programming, Austin, TX, USA, 1–2 November 1990.
- 38. Eiter, T.; Gottlob, G. The Complexity of Logic-based Abduction. J. ACM 1995, 42, 3–42. [CrossRef]
- 39. Azzolini, D.; Bellodi, E.; Ferilli, S.; Riguzzi, F.; Zese, R. Abduction with probabilistic logic programming under the distribution semantics. *Int. J. Approx. Reason.* 2022, 142, 41–63. [CrossRef]
- Azzolini, D.; Riguzzi, F. Optimizing Probabilities in Probabilistic Logic Programs. *Theory Pract. Log. Program.* 2021, 21, 543–556.
 [CrossRef]
- 41. Azzolini, D.; Riguzzi, F. Reducing Probabilistic Logic Programs. In Proceedings of the 15th International Rule Challenge, 7th Industry Track, and 5th Doctoral Consortium at RuleML+RR 2021 Co-Located with 17th Reasoning Web Summer School (RW 2021) and 13th DecisionCAMP 2021 as Part of Declarative AI 2021; Soylu, A., Nezhad, A.T., Nikolov, N., Toma, I., Fensel, A., Vennekens, J., Eds.; CEUR Workshop Proceedings; Sun SITE Central Europe: Aachen, Germany, 2021; Volume 2956, pp. 1–13.
- 42. Humphries, M.D.; Gurney, K. Network 'Small-World-Ness': A Quantitative Method for Determining Canonical Network Equivalence. *PLoS ONE* 2008, *3*, e0002051. [CrossRef] [PubMed]
- Hagberg, A.A.; Schult, D.A.; Swart, P.J. Exploring Network Structure, Dynamics, and Function using NetworkX. In Proceedings of the 7th Python in Science Conference, Pasadena, CA, USA, 19–24 August 2008; Varoquaux, G., Vaught, T., Millman, J., Eds., Los Alamos National Lab.: Los Alamos, NM, USA, 2008; pp. 11–15.
- 44. Bollobás, B.; Borgs, C.; Chayes, J.T.; Riordan, O. Directed scale-free graphs. In Proceedings of the Proceedings of the Fourteenth Annual ACM-SIAM Symposium on Discrete Algorithms, Baltimore, MD, USA, 12–14 January 2003; ACM/SIAM: Philadelphia, PA, USA, 2003; pp. 132–139.