



Measurement of singly Cabibbo-suppressed decays $D^0 \rightarrow \pi^0 \pi^0 \pi^0$, $\pi^0 \pi^0 \eta$, $\pi^0 \eta \eta$ and $\eta \eta \eta$

BESIII Collaboration

M. Ablikim^a, M.N. Achasov^{i,4}, S. Ahmedⁿ, M. Albrecht^d, A. Amoroso^{bf,bh}, F.F. An^a, Q. An^{bc,ap}, J.Z. Bai^a, Y. Bai^{ao}, O. Bakina^z, R. Baldini Ferroli^t, Y. Ban^{ah}, D.W. Bennett^s, J.V. Bennett^e, N. Berger^y, M. Bertani^t, D. Bettoni^v, J.M. Bian^{az}, F. Bianchi^{bf,bh}, E. Boger^{z,2}, I. Boyko^z, R.A. Briere^e, H. Cai^{bj}, X. Cai^{a,ap}, O. Cakir^{as}, A. Calcaterra^t, G.F. Cao^{a,aw}, S.A. Cetin^{at}, J. Chai^{bh}, J.F. Chang^{a,ap}, G. Chelkov^{z,2,3}, G. Chen^a, H.S. Chen^{a,aw}, J.C. Chen^a, M.L. Chen^{a,ap}, P.L. Chen^{bd}, S.J. Chen^{af}, X.R. Chen^{ac}, Y.B. Chen^{a,ap}, X.K. Chu^{ah}, G. Cibinetto^v, H.L. Dai^{a,ap}, J.P. Dai^{ak,8}, A. Dbeyssiⁿ, D. Dedovich^z, Z.Y. Deng^a, A. Denig^y, I. Denysenko^z, M. Destefanis^{bf,bh}, F. De Mori^{bf,bh}, Y. Ding^{ad}, C. Dong^{ag}, J. Dong^{a,ap}, L.Y. Dong^{a,aw}, M.Y. Dong^{a,ap,aw}, Z.L. Dou^{af}, S.X. Du^{bl}, P.F. Duan^a, J. Fang^{a,ap}, S.S. Fang^{a,aw}, Y. Fang^a, R. Farinelli^{v,w}, L. Fava^{bg,bh}, S. Fegan^y, F. Feldbauer^y, G. Felici^t, C.Q. Feng^{bc,ap}, E. Fioravanti^v, M. Fritsch^{y,n}, C.D. Fu^a, Q. Gao^a, X.L. Gao^{bc,ap}, Y. Gao^{ar}, Y.G. Gao^f, Z. Gao^{bc,ap}, B. Garillon^y, I. Garzia^v, K. Goetzen^j, L. Gong^{ag}, W.X. Gong^{a,ap}, W. Gradl^y, M. Greco^{bf,bh}, M.H. Gu^{a,ap}, Y.T. Gu^l, A.Q. Guo^a, R.P. Guo^{a,aw}, Y.P. Guo^y, Z. Haddadi^{ab}, S. Han^{bj}, X.Q. Hao^o, F.A. Harris^{ax}, K.L. He^{a,aw}, X.Q. He^{bb}, F.H. Heinsius^d, T. Held^d, Y.K. Heng^{a,ap,aw}, T. Holtmann^d, Z.L. Hou^a, H.M. Hu^{a,aw}, T. Hu^{a,ap,aw}, Y. Hu^a, G.S. Huang^{bc,ap}, J.S. Huang^o, X.T. Huang^{aj}, X.Z. Huang^{af}, Z.L. Huang^{ad}, T. Hussain^{be}, W. Ikegami Andersson^{bi}, Q. Ji^a, Q.P. Ji^o, X.B. Ji^{a,aw}, X.L. Ji^{a,ap}, X.S. Jiang^{a,ap,aw}, X.Y. Jiang^{ag}, J.B. Jiao^{aj}, Z. Jiao^q, D.P. Jin^{a,ap,aw}, S. Jin^{a,aw}, Y. Jin^{ay}, T. Johansson^{bi}, A. Julin^{az}, N. Kalantar-Nayestanaki^{ab}, X.L. Kang^a, X.S. Kang^{ag}, M. Kavatsyuk^{ab}, B.C. Ke^e, T. Khan^{bc,ap}, A. Khoukaz^{ba}, P. Kiese^y, R. Kliemt^j, L. Koch^{aa}, O.B. Kolcu^{at,6}, B. Kopf^d, M. Kornicer^{ax}, M. Kuemmel^d, M. Kuessner^d, M. Kuhlmann^d, A. Kupsc^{bi}, W. Kühn^{aa}, J.S. Lange^{aa}, M. Lara^s, P. Larinⁿ, L. Lavezzi^{bh}, H. Leithoff^y, C. Leng^{bh}, C. Li^{bi}, Cheng Li^{bc,ap}, D.M. Li^{bl}, F. Li^{a,ap}, F.Y. Li^{ah}, G. Li^a, H.B. Li^{a,aw}, H.J. Li^{a,aw}, J.C. Li^a, Jin Li^{ai}, K.J. Li^{aq}, Kang Li^m, Ke Li^{aj}, Lei Li^c, P.L. Li^{bc,ap}, P.R. Li^{aw,g}, Q.Y. Li^{aj}, W.D. Li^{a,aw}, W.G. Li^a, X.L. Li^{aj}, X.N. Li^{a,ap}, X.Q. Li^{ag}, Z.B. Li^{aq}, H. Liang^{bc,ap}, Y.F. Liang^{am}, Y.T. Liang^{aa}, G.R. Liao^k, D.X. Linⁿ, B. Liu^{ak,8}, B.J. Liu^a, C.X. Liu^a, D. Liu^{bc,ap}, F.H. Liu^{al}, Fang Liu^a, Feng Liu^f, H.B. Liu^l, H.M. Liu^{a,aw}, Huanhuan Liu^a, Huihui Liu^p, J.B. Liu^{bc,ap}, J.Y. Liu^{a,aw}, K. Liu^{ar}, K.Y. Liu^{ad}, Ke Liu^f, L.D. Liu^{ah}, P.L. Liu^{a,ap}, Q. Liu^{aw}, S.B. Liu^{bc,ap}, X. Liu^{ac}, Y.B. Liu^{ag}, Z.A. Liu^{a,ap,aw}, Zhiqing Liu^y, Y.F. Long^{ah}, X.C. Lou^{a,ap,aw}, H.J. Lu^q, J.G. Lu^{a,ap}, Y. Lu^a, Y.P. Lu^{a,ap}, C.L. Luo^{ae}, M.X. Luo^{bk}, X.L. Luo^{a,ap}, X.R. Lyu^{aw}, F.C. Ma^{ad}, H.L. Ma^a, L.L. Ma^{aj}, M.M. Ma^{a,aw}, Q.M. Ma^a, T. Ma^a, X.N. Ma^{ag}, X.Y. Ma^{a,ap}, Y.M. Ma^{aj}, F.E. Maasⁿ, M. Maggiora^{bf,bh}, Q.A. Malik^{be}, Y.J. Mao^{ah}, Z.P. Mao^a, S. Marcello^{bf,bh}, Z.X. Meng^{ay}, J.G. Messchendorp^{ab}, G. Mezzadri^w, J. Min^{a,ap}, T.J. Min^a, R.E. Mitchell^s, X.H. Mo^{a,ap,aw}, Y.J. Mo^f, C. Morales Moralesⁿ, N.Yu. Muchnoi^{i,4}, H. Muramatsu^{az}, A. Mustafa^d, Y. Nefedov^z, F. Nerling^j, I.B. Nikolaev^{i,4}, Z. Ning^{a,ap}, S. Nisar^h, S.L. Niu^{a,ap}, X.Y. Niu^{a,aw}, S.L. Olsen^{ai,10}, Q. Ouyang^{a,ap,aw}, S. Pacetti^u, Y. Pan^{bc,ap,*}, M. Papenbrock^{bi}, P. Patteri^t,

M. Pelizaeus^d, J. Pellegrino^{bf,bh}, H.P. Peng^{bc,ap}, K. Peters^{j,7}, J. Pettersson^{bi}, J.L. Ping^{ae}, R.G. Ping^{a,aw}, A. Pitka^y, R. Poling^{az}, V. Prasad^{bc,ap}, H.R. Qi^b, M. Qi^{af}, S. Qian^{a,ap}, C.F. Qiao^{aw}, N. Qin^{bj}, X.S. Qin^d, Z.H. Qin^{a,ap}, J.F. Qiu^a, K.H. Rashid^{be,9}, C.F. Redmer^y, M. Richter^d, M. Ripka^y, M. Rolo^{bh}, G. Rong^{a,aw}, Ch. Rosnerⁿ, A. Sarantsev^{z,5}, M. Savrié^w, C. Schnier^d, K. Schoenning^{bi}, W. Shan^{ah}, M. Shao^{bc,ap}, C.P. Shen^b, P.X. Shen^{ag}, X.Y. Shen^{a,aw}, H.Y. Sheng^a, J.J. Song^{aj}, W.M. Song^{aj}, X.Y. Song^a, S. Sosio^{bf,bh}, C. Sowa^d, S. Spataro^{bf,bh}, G.X. Sun^a, J.F. Sun^o, L. Sun^{bj}, S.S. Sun^{a,aw}, X.H. Sun^a, Y.J. Sun^{bc,ap}, Y.K. Sun^{bc,ap}, Y.Z. Sun^a, Z.J. Sun^{a,ap}, Z.T. Sun^s, C.J. Tang^{am}, G.Y. Tang^a, X. Tang^a, I. Tapan^{au}, M. Tiemens^{ab}, B. Tsednee^x, I. Uman^{av}, G.S. Varner^{ax}, B. Wang^a, B.L. Wang^{aw}, D. Wang^{ah}, D.Y. Wang^{ah}, Dan Wang^{aw}, K. Wang^{a,ap}, L.L. Wang^a, L.S. Wang^a, M. Wang^{aj}, Meng Wang^{a,aw}, P. Wang^a, P.L. Wang^a, W.P. Wang^{bc,ap}, X.F. Wang^{ar}, Y. Wang^{an}, Y.D. Wangⁿ, Y.F. Wang^{a,ap,aw}, Y.Q. Wang^y, Z. Wang^{a,ap}, Z.G. Wang^{a,ap}, Z.Y. Wang^a, Zongyuan Wang^{a,aw}, T. Weber^y, D.H. Wei^k, P. Weidenkaff^y, S.P. Wen^a, U. Wiedner^d, M. Wolke^{bi}, L.H. Wu^a, L.J. Wu^{a,aw}, Z. Wu^{a,ap}, L. Xia^{bc,ap}, Y. Xia^r, D. Xiao^a, H. Xiao^{bd}, Y.J. Xiao^{a,aw}, Z.J. Xiao^{ae}, Y.G. Xie^{a,ap}, Y.H. Xie^f, X.A. Xiong^{a,aw}, Q.L. Xiu^{a,ap}, G.F. Xu^a, J.J. Xu^{a,aw}, L. Xu^a, Q.J. Xu^m, Q.N. Xu^{aw}, X.P. Xu^{an}, L. Yan^{bf,bh}, W.B. Yan^{bc,ap}, W.C. Yan^b, Y.H. Yan^r, H.J. Yang^{ak,8}, H.X. Yang^a, L. Yang^{bj}, Y.H. Yang^{af}, Y.X. Yang^k, M. Ye^{a,ap}, M.H. Ye^g, J.H. Yin^a, Z.Y. You^{aq}, B.X. Yu^{a,ap,aw}, C.X. Yu^{ag}, J.S. Yu^{ac}, C.Z. Yuan^{a,aw}, Y. Yuan^a, A. Yuncu^{at,1}, A.A. Zafar^{be}, Y. Zeng^r, Z. Zeng^{bc,ap}, B.X. Zhang^a, B.Y. Zhang^{a,ap}, C.C. Zhang^a, D.H. Zhang^a, H.H. Zhang^{aq}, H.Y. Zhang^{a,ap}, J. Zhang^{a,aw}, J.L. Zhang^a, J.Q. Zhang^a, J.W. Zhang^{a,ap,aw}, J.Y. Zhang^a, J.Z. Zhang^{a,aw}, K. Zhang^{a,aw}, L. Zhang^{ar}, S.Q. Zhang^{ag}, X.Y. Zhang^{aj}, Y.H. Zhang^{a,ap}, Y.T. Zhang^{bc,ap}, Yang Zhang^a, Yao Zhang^a, Yu Zhang^{aw}, Z.H. Zhang^f, Z.P. Zhang^{bc}, Z.Y. Zhang^{bj}, G. Zhao^a, J.W. Zhao^{a,ap}, J.Y. Zhao^{a,aw}, J.Z. Zhao^{a,ap}, Lei Zhao^{bc,ap}, Ling Zhao^a, M.G. Zhao^{ag}, Q. Zhao^a, S.J. Zhao^{bl}, T.C. Zhao^a, Y.B. Zhao^{a,ap}, Z.G. Zhao^{bc,ap}, A. Zhemchugov^{z,2}, B. Zheng^{bd}, J.P. Zheng^{a,ap}, Y.H. Zheng^{aw}, B. Zhong^{ae}, L. Zhou^{a,ap}, X. Zhou^{bj}, X.K. Zhou^{bc,ap}, X.R. Zhou^{bc,ap}, X.Y. Zhou^a, J. Zhu^{ag}, J. Zhu^{aq}, K. Zhu^a, K.J. Zhu^{a,ap,aw}, S. Zhu^a, S.H. Zhu^{bb}, X.L. Zhu^{ar}, Y.C. Zhu^{bc,ap}, Y.S. Zhu^{a,aw}, Z.A. Zhu^{a,aw}, J. Zhuang^{a,ap}, B.S. Zou^a, J.H. Zou^a

^a Institute of High Energy Physics, Beijing 100049, People's Republic of China^b Beihang University, Beijing 100191, People's Republic of China^c Beijing Institute of Petrochemical Technology, Beijing 102617, People's Republic of China^d Bochum Ruhr-University, D-44780 Bochum, Germany^e Carnegie Mellon University, Pittsburgh, PA 15213, USA^f Central China Normal University, Wuhan 430079, People's Republic of China^g China Center of Advanced Science and Technology, Beijing 100190, People's Republic of China^h COMSATS Institute of Information Technology, Lahore, Defence Road, Off Raiwind Road, 54000 Lahore, Pakistanⁱ G.I. Budker Institute of Nuclear Physics SB RAS (BINP), Novosibirsk 630090, Russia^j GSI Helmholtzcentre for Heavy Ion Research GmbH, D-64291 Darmstadt, Germany^k Guangxi Normal University, Guilin 541004, People's Republic of China^l Guangxi University, Nanning 530004, People's Republic of China^m Hangzhou Normal University, Hangzhou 310036, People's Republic of Chinaⁿ Helmholtz Institute Mainz, Johann-Joachim-Becher-Weg 45, D-55099 Mainz, Germany^o Henan Normal University, Xinxiang 453007, People's Republic of China^p Henan University of Science and Technology, Luoyang 471003, People's Republic of China^q Huangshan College, Huangshan 245000, People's Republic of China^r Hunan University, Changsha 410082, People's Republic of China^s Indiana University, Bloomington, IN 47405, USA^t INFN Laboratori Nazionali di Frascati, I-00044, Frascati, Italy^u INFN and University of Perugia, I-06100, Perugia, Italy^v INFN Sezione di Ferrara, I-44122, Ferrara, Italy^w University of Ferrara, I-44122, Ferrara, Italy^x Institute of Physics and Technology, Peace Ave. 54B, Ulaanbaatar 13330, Mongolia^y Johannes Gutenberg University of Mainz, Johann-Joachim-Becher-Weg 45, D-55099 Mainz, Germany^z Joint Institute for Nuclear Research, 141980 Dubna, Moscow region, Russia^{aa} Justus-Liebig-Universität Giessen, II. Physikalisches Institut, Heinrich-Buff-Ring 16, D-35392 Giessen, Germany^{ab} KVI-CART, University of Groningen, NL-9747 AA Groningen, the Netherlands^{ac} Lanzhou University, Lanzhou 730000, People's Republic of China^{ad} Liaoning University, Shenyang 110036, People's Republic of China^{ae} Nanjing Normal University, Nanjing 210023, People's Republic of China^{af} Nanjing University, Nanjing 210093, People's Republic of China^{ag} Nankai University, Tianjin 300071, People's Republic of China^{ah} Peking University, Beijing 100871, People's Republic of China^{ai} Seoul National University, Seoul, 151-747, Republic of Korea^{aj} Shandong University, Jinan 250100, People's Republic of China

- ^{ak} Shanghai Jiao Tong University, Shanghai 200240, People's Republic of China
^{al} Shanxi University, Taiyuan 030006, People's Republic of China
^{am} Sichuan University, Chengdu 610064, People's Republic of China
^{an} Soochow University, Suzhou 215006, People's Republic of China
^{ao} Southeast University, Nanjing 211100, People's Republic of China
^{ap} State Key Laboratory of Particle Detection and Electronics, Beijing 100049, Hefei 230026, People's Republic of China
^{aq} Sun Yat-Sen University, Guangzhou 510275, People's Republic of China
^{ar} Tsinghua University, Beijing 100084, People's Republic of China
^{as} Ankara University, 06100 Tandogan, Ankara, Turkey
^{at} Istanbul Bilgi University, 34060 Eyup, Istanbul, Turkey
^{au} Uludag University, 16059 Bursa, Turkey
^{av} Near East University, Nicosia, North Cyprus, Mersin 10, Turkey
^{aw} University of Chinese Academy of Sciences, Beijing 100049, People's Republic of China
^{ax} University of Hawaii, Honolulu, HI 96822, USA
^{ay} University of Jinan, Jinan 250022, People's Republic of China
^{az} University of Minnesota, Minneapolis, MN 55455, USA
^{ba} University of Muenster, Wilhelm-Klemm-Str. 9, 48149 Muenster, Germany
^{bb} University of Science and Technology Liaoning, Anshan 114051, People's Republic of China
^{bc} University of Science and Technology of China, Hefei 230026, People's Republic of China
^{bd} University of South China, Hengyang 421001, People's Republic of China
^{be} University of the Punjab, Lahore 54590, Pakistan
^{bf} University of Turin, I-10125, Turin, Italy
^{bg} University of Eastern Piedmont, I-15121, Alessandria, Italy
^{bh} INFN, I-10125, Turin, Italy
^{bi} Uppsala University, Box 516, SE-75120 Uppsala, Sweden
^{bj} Wuhan University, Wuhan 430072, People's Republic of China
^{bk} Zhejiang University, Hangzhou 310027, People's Republic of China
^{bl} Zhengzhou University, Zhengzhou 450001, People's Republic of China

ARTICLE INFO

Article history:

Received 16 March 2018
 Received in revised form 5 April 2018
 Accepted 8 April 2018
 Available online 10 April 2018
 Editor: W.-D. Schlatter

Keywords:

BESIII
 D^0 meson
 Hadronic decays
 Branching fractions

ABSTRACT

Using a data sample of e^+e^- collision data corresponding to an integrated luminosity of 2.93 fb^{-1} collected with the BESIII detector at a center-of-mass energy of $\sqrt{s} = 3.773 \text{ GeV}$, we search for the singly Cabibbo-suppressed decays $D^0 \rightarrow \pi^0\pi^0\pi^0$, $\pi^0\pi^0\eta$, $\pi^0\eta\eta$ and $\eta\eta\eta$ using the double tag method. The absolute branching fractions are measured to be $\mathcal{B}(D^0 \rightarrow \pi^0\pi^0\pi^0) = (2.0 \pm 0.4 \pm 0.3) \times 10^{-4}$, $\mathcal{B}(D^0 \rightarrow \pi^0\pi^0\eta) = (3.8 \pm 1.1 \pm 0.7) \times 10^{-4}$ and $\mathcal{B}(D^0 \rightarrow \pi^0\eta\eta) = (7.3 \pm 1.6 \pm 1.5) \times 10^{-4}$ with the statistical significances of 4.8σ , 3.8σ and 5.5σ , respectively, where the first uncertainties are statistical and the second ones systematic. No significant signal of $D^0 \rightarrow \eta\eta\eta$ is found, and the upper limit on its decay branching fraction is set to be $\mathcal{B}(D^0 \rightarrow \eta\eta\eta) < 1.3 \times 10^{-4}$ at the 90% confidence level.

© 2018 The Author(s). Published by Elsevier B.V. This is an open access article under the CC BY license (<http://creativecommons.org/licenses/by/4.0/>). Funded by SCOAP³.

1. Introduction

The study of charmed meson decays, which involve both strong and weak interactions, is an interesting and challenging field in particle physics. Experimental measurements of charmed meson decays yield essential information for understanding the intrinsic decay mechanism and provide inputs to theoretical calculations and predictions.

For example, Ref. [1] suggests that the measurement of the branching fraction (BF) of the hadronic decay $D^0 \rightarrow \pi^0\pi^0\pi^0$ may shed light on the understanding of the role of isospin symmetry in D^0 decays to three-pion final states, and the isospin nature of the non-resonant contribution. Additionally, the study of the hadronic decays of charmed mesons provides important inputs for the studies of B physics [2].

The singly Cabibbo-suppressed (SCS) decays of the D^0 meson to three neutral pseudoscalar particles, $D^0 \rightarrow \pi^0\pi^0\pi^0$, $\pi^0\pi^0\eta$, $\pi^0\eta\eta$ and $\eta\eta\eta$, proceed dominantly through internal W -emission and W -exchange diagrams. Experimental studies of these decays are challenging due to the dominant presence of neutral particles (photons) in the final states, low BFs and high backgrounds. Until now, only a search for $D^0 \rightarrow \pi^0\pi^0\pi^0$ decay has been performed by the CLEO Collaboration with a $\psi(3770)$ data sample of 281 pb^{-1} in 2006 [3]. Using the “single tag” (ST) method, in which one D^0 or \bar{D}^0 meson is found in each event, they obtained a BF upper limit of 3.5×10^{-4} at the 90% confidence level (C.L.).

In this Letter, we present measurements of the BFs of the SCS decays $D^0 \rightarrow \pi^0\pi^0\pi^0$, $\pi^0\pi^0\eta$, $\pi^0\eta\eta$ and $\eta\eta\eta$ with the “double tag” (DT) technique and a data sample corresponding to an integrated luminosity of 2.93 fb^{-1} [4], collected at a center-of-mass energy of $\sqrt{s} = 3.773 \text{ GeV}$ with the BESIII detector at the BEPCII

* Corresponding author.

E-mail address: sa004043@mail.ustc.edu.cn (Y. Pan).

¹ Also at Bogazici University, 34342 Istanbul, Turkey.

² Also at the Moscow Institute of Physics and Technology, Moscow 141700, Russia.

³ Also at the Functional Electronics Laboratory, Tomsk State University, Tomsk, 634050, Russia.

⁴ Also at the Novosibirsk State University, Novosibirsk, 630090, Russia.

⁵ Also at the NRC “Kurchatov Institute”, PNPI, 188300, Gatchina, Russia.

⁶ Also at Istanbul Arel University, 34295 Istanbul, Turkey.

⁷ Also at Goethe University Frankfurt, 60323 Frankfurt am Main, Germany.

⁸ Also at Key Laboratory for Particle Physics, Astrophysics and Cosmology, Ministry of Education; Shanghai Key Laboratory for Particle Physics and Cosmology; Institute of Nuclear and Particle Physics, Shanghai 200240, People's Republic of China.

⁹ Government College Women University, Sialkot 51310, Punjab, Pakistan.

¹⁰ Currently at: Center for Underground Physics, Institute for Basic Science, Daejeon 34126, Republic of Korea.

e^+e^- collider. Throughout the Letter, charge conjugate modes are always implied, unless explicitly mentioned.

2. BESIII detector and Monte Carlo simulation

BESIII [5] is a cylindrical spectrometer composed of a helium-gas-based main drift chamber (MDC), a plastic scintillator time-of-flight (TOF) system, a CsI(Tl) electromagnetic calorimeter (EMC), a superconducting solenoid providing a 1.0 T magnetic field, and a muon counter. The charged particle momentum resolution in the MDC is 0.5% at a transverse momentum of 1 GeV/c and the photon energy resolution in the EMC at 1 GeV, is 2.5% in the barrel region and 5.0% in the end-cap region. Particle identification (PID) combines the ionization energy loss (dE/dx) in the MDC with information from the TOF to identify particle types. More details about the design and performance of the detector are given in Ref. [5].

GEANT4-based [6] Monte Carlo (MC) simulation software is used to understand the backgrounds and to determine the detection efficiencies. The generator KKMC [7,8] is used to simulate the e^+e^- collision incorporating the effects of beam-energy spread and initial-state radiation (ISR). An inclusive MC sample including $D^0\bar{D}^0$, D^+D^- and non- $D\bar{D}$ events, ISR production of $\psi(3686)$ and J/ψ , and continuum processes $e^+e^- \rightarrow q\bar{q}$ ($q = u, d, s$) is used to study the potential backgrounds. The known decay modes as specified in the Particle Data Group (PDG) [9] are generated by EVTGEN [10,11], while the remaining unknown decays of charmonium are modeled by LundCharm [12].

3. Analysis strategy

At the $\psi(3770)$ resonance, $D^0\bar{D}^0$ pairs are produced in a coherent 1^{--} state without additional particles. A DT method, which was first developed by the MARK-III Collaboration [13,14], is used to measure the absolute BF. We first select ST events in which a \bar{D}^0 meson is reconstructed in a specific hadronic decay mode. Then we search for D^0 decays in the remaining tracks, and DT events are those where $D^0\bar{D}^0$ pairs are fully reconstructed. The absolute BF for D^0 decays are calculated by

$$\mathcal{B}^{\text{sig}} = \frac{N_{\text{DT}}^{\text{sig}}}{\mathcal{B}^{\text{int}} \sum_{\alpha} N_{\text{ST}}^{\alpha} \epsilon_{\text{DT}}^{\text{sig},\alpha} / \epsilon_{\text{ST}}^{\alpha}}, \quad (1)$$

where the superscript ‘sig’ represents a specific D^0 signal decay, N_{ST}^{α} , $\epsilon_{\text{ST}}^{\alpha}$ and $\epsilon_{\text{DT}}^{\text{sig},\alpha}$ are the yield of ST events, the ST detection efficiency and DT detection efficiency for a specific ST mode α , respectively, while $N_{\text{DT}}^{\text{sig}}$ is the total yield for DT signal events, and \mathcal{B}^{int} is the product of the decay BF for the intermediate states in the D^0 signal decay.

4. Data analysis

Charged tracks are reconstructed from hits in the MDC and are required to have a polar angle θ satisfying $|\cos\theta| < 0.93$. The point of the closest approach of any charged track to the interaction point (IP) is required to be within 1 cm in the plane perpendicular to the beam and ± 10 cm along the beam. Information from the TOF system and the dE/dx information in the MDC are combined to form PID C.L.s for the π and K hypotheses. Each track is assigned to the particle type with the highest PID C.L.

Photon candidates are reconstructed using clusters of energy deposited in the EMC crystals. The energy is required to be larger than 25 MeV in the barrel region ($|\cos\theta| < 0.8$) or 50 MeV in

Table 1

Requirements on ΔE (in GeV), ST yields in data (N_{ST}^{α}), ST ($\epsilon_{\text{ST}}^{\alpha}$ (in %)) and DT ($\epsilon_{\text{DT}}^{\pi^0\pi^0\pi^0,\alpha}$, $\epsilon_{\text{DT}}^{\pi^0\pi^0\eta,\alpha}$, $\epsilon_{\text{DT}}^{\pi^0\eta\eta,\alpha}$ and $\epsilon_{\text{DT}}^{\eta\eta\eta,\alpha}$ (in %)) efficiencies. The uncertainties are statistical only. BF of π^0 and η decays to two photons are not included in the efficiencies.

ST mode	$K^+\pi^-$	$K^+\pi^-\pi^0$	$K^+\pi^-\pi^-\pi^+$
ΔE	(−0.027, 0.025)	(−0.071, 0.041)	(−0.025, 0.022)
N_{ST}^{α}	530634 ± 739	1030144 ± 1129	707080 ± 925
$\epsilon_{\text{ST}}^{\alpha}$	64.83 ± 0.04	33.75 ± 0.02	38.01 ± 0.02
$\epsilon_{\text{DT}}^{\pi^0\pi^0\pi^0,\alpha}$	10.56 ± 0.02	4.46 ± 0.01	4.78 ± 0.02
$\epsilon_{\text{DT}}^{\pi^0\pi^0\eta,\alpha}$	9.74 ± 0.02	4.09 ± 0.01	4.38 ± 0.01
$\epsilon_{\text{DT}}^{\pi^0\eta\eta,\alpha}$	8.23 ± 0.02	3.47 ± 0.01	3.58 ± 0.01
$\epsilon_{\text{DT}}^{\eta\eta\eta,\alpha}$	10.02 ± 0.02	4.14 ± 0.01	4.57 ± 0.01

the end-cap region ($0.86 < |\cos\theta| < 0.92$). The energy deposited in nearby TOF counters is included to improve the reconstruction efficiency and energy resolution. The difference of the EMC time from the event start time is required to be within [0, 700] ns to suppress electronic noise and showers unrelated to the event.

The π^0 and η candidates are reconstructed from photon pairs by requiring the invariant masses $M_{\gamma\gamma}$ to satisfy $115 < M_{\gamma\gamma} < 150$ MeV/ c^2 or $515 < M_{\gamma\gamma} < 570$ MeV/ c^2 , respectively. To improve the resolution, the photon pairs are fitted kinematically constraining their masses to the nominal π^0 or η masses [9], and the resulting energies and momenta of the two photons are used for subsequent analysis.

The ST candidates are selected by reconstructing \bar{D}^0 decays to $K^+\pi^-$, $K^+\pi^-\pi^0$ and $K^+\pi^-\pi^-\pi^+$. Two variables, the energy difference $\Delta E \equiv E_D - E_{\text{beam}}$ and the beam-energy-constrained mass $M_{\text{BC}} \equiv \sqrt{E_{\text{beam}}^2/c^4 - p_D^2/c^2}$, are used to identify the \bar{D}^0 candidates. Here, E_{beam} is the beam energy, and $E_D(p_D)$ is the reconstructed energy (momentum) of the \bar{D}^0 candidate in the e^+e^- center-of-mass system. Those \bar{D}^0 candidates are accepted for further analysis that satisfy $M_{\text{BC}} > 1.83$ GeV/ c^2 and mode-dependent ΔE requirements, which are approximately three times the value of the resolution around the \bar{D}^0 nominal mass [9], as summarized in Table 1. For each ST mode, if there is more than one candidate in the event, the one with the minimum $|\Delta E|$ is selected.

The M_{BC} distributions of the accepted \bar{D}^0 candidates are shown in Fig. 1, where \bar{D}^0 signals are observed with relatively low backgrounds. Binned maximum likelihood fits to the M_{BC} distributions are performed to obtain the ST yields. In the fits, the signal shape is modeled by the MC simulated shape convolved with a Gaussian function representing the difference between data and MC simulation coming from the beam-energy spread, ISR, the $\psi(3770)$ line shape, and resolution. The combinatorial background is modeled by an ARGUS function [15]. The ST yields are calculated by subtracting the integrated ARGUS background yields from the total events counted in the signal region $1.859 < M_{\text{BC}} < 1.871$ GeV/ c^2 . The ST efficiency is studied using the same procedure on the inclusive MC sample. The resulting ST yields and the corresponding ST efficiencies are summarized in Table 1.

Candidates for the SCS decays, $D^0 \rightarrow \pi^0\pi^0\pi^0$, $\pi^0\pi^0\eta$, $\pi^0\eta\eta$ and $\eta\eta\eta$, are selected in the system recoiling against the tagged \bar{D}^0 . Only events without any additional charged track are chosen. The D^0 signal decays are reconstructed with any combination of the selected π^0 and η candidates that have not been used in the ST side and do not share the same photon candidate. To distinguish the signal decay from combinatorial backgrounds, the energy difference ΔE and the beam-constrained mass M_{BC} are also calculated for each accepted combination. A D^0 candidate is accepted if it satisfies a mode-dependent ΔE requirement, which corresponds to three times the value of the resolution around the ΔE peak

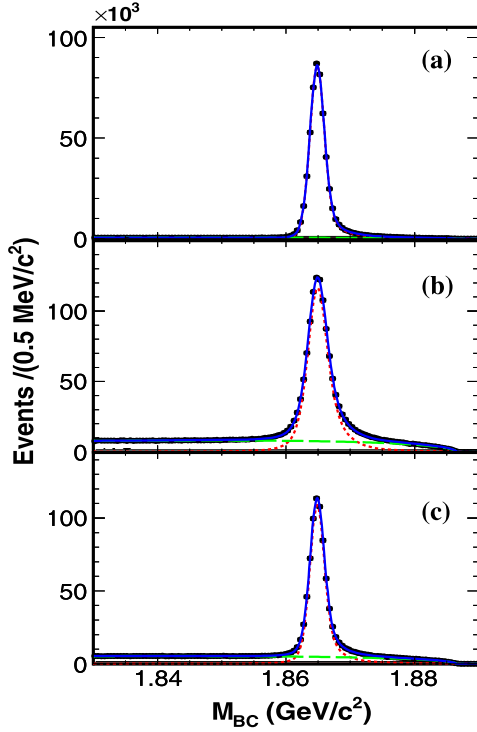


Fig. 1. (Color online.) Fits to the M_{BC} distributions of the candidates for the ST modes: (a) $\bar{D}^0 \rightarrow K^+ \pi^-$, (b) $\bar{D}^0 \rightarrow K^+ \pi^- \pi^0$ and (c) $\bar{D}^0 \rightarrow K^+ \pi^- \pi^0 \pi^0$. Points with an error bar are data, the blue solid lines are the total fit curves, the red dashed lines are the signal shapes, and the green long-dashed lines are the background shapes.

based on MC simulation, as summarized in Table 2. The shift and asymmetry of the ΔE distributions are mainly due to the energy loss in the EMC for multi-photon final states. If there are multiple combinations for a given signal decay in an event, the one with the minimum $|\Delta E|$ is selected.

Except for the decay $D^0 \rightarrow \eta \eta \eta$, MC studies indicate that the selected candidates have large backgrounds from $D^0 \rightarrow \pi^0 \pi^0 \pi^0 \pi^0$ decay, which has a relatively large decay BF, and contain some background events from cross feeds between signal channels. Both backgrounds peak around the nominal D^0 mass [9] in the M_{BC} distributions. To reduce the background from $D^0 \rightarrow \pi^0 \pi^0 \pi^0 \pi^0$ in $D^0 \rightarrow \pi^0 \pi^0 \pi^0$ and $\pi^0 \pi^0 \eta$ decays, the joint chi-square $\chi_{4\pi}^2 = \sum_{i=1}^4 \chi_{\pi_i}^2$ is required to be larger than 20 if the candidate event has at least four independent π^0 candidates (not including π^0 candidates from the ST side). Here, $\chi_{\pi_i} = \frac{M_{\gamma\gamma}^i - m_{\pi^0}}{\sigma_{\gamma\gamma}^i}$

for the i th π^0 candidate is calculated with the $\gamma\gamma$ invariant mass $M_{\gamma\gamma}^i$ (before the kinematic fit) and its resolution $\sigma_{\gamma\gamma}^i$, as well as the π^0 nominal mass m_{π^0} [9]. To reduce the cross feed between the signal decays, we define the analogical joint chi-square variables, $\chi_{ABC}^2 = (\frac{M_{\gamma\gamma}^1 - m_A}{\sigma_{\gamma\gamma}^1})^2 + (\frac{M_{\gamma\gamma}^2 - m_B}{\sigma_{\gamma\gamma}^2})^2 + (\frac{M_{\gamma\gamma}^3 - m_C}{\sigma_{\gamma\gamma}^3})^2$, where $m_{A(B,C)}$ is the nominal mass of π^0 or η [9], and re-

quire $\chi_{\pi^0 \pi^0 \eta}^2 > 20$ for $D^0 \rightarrow \pi^0 \pi^0 \pi^0$ decay, $\chi_{\pi^0 \pi^0 \pi^0}^2 > 20$ for $D^0 \rightarrow \pi^0 \pi^0 \eta$ decay as well as $\chi_{\pi^0 \pi^0 \pi^0}^2 > 20$ and $\chi_{\pi^0 \pi^0 \eta}^2 > 20$ for $D^0 \rightarrow \pi^0 \eta \eta$ decay.

However, MC studies indicate that backgrounds remain from photon mis-combinations in π^0 and η candidates. These are due to the matches of a good photon with noise in the EMC, which usually corresponds to a fake low energy photon. Furthermore, the MC indicates that this background can be reduced by requiring no other combination with the same final state and with $\chi^2 < 20$. For instance for $D^0 \rightarrow \pi^0 \pi^0 \pi^0$, this requirement loses only 5% of signal events while it rejects 30% of mis-combination background.

For $D^0 \rightarrow \pi^0 \pi^0 \pi^0$ and $\pi^0 \pi^0 \eta$ decays, the events with any $\pi^0 \pi^0$ invariant mass satisfying $445 < M_{\pi^0 \pi^0} < 535$ MeV/c² are vetoed to reject the backgrounds from the Cabibbo-favored (CF) decays $D^0 \rightarrow K_S^0 \pi^0$ and $K_S^0 \eta$ with $K_S^0 \rightarrow \pi^0 \pi^0$, which have exactly the same final states as the signal channels.

With the above selection criteria, the M_{BC} distributions of the accepted D^0 candidate events in data are shown in Fig. 2. The $D^0 \rightarrow \pi^0 \pi^0 \pi^0$, $\pi^0 \pi^0 \eta$ and $\pi^0 \eta \eta$ signals are clear, but no obvious $D^0 \rightarrow \eta \eta \eta$ signal is observed. The peaking backgrounds are dominated by the decay $D^0 \rightarrow \pi^0 \pi^0 \pi^0 \pi^0$, and the CF decays $D^0 \rightarrow K_S^0 \pi^0 / \eta$ for $D^0 \rightarrow \pi^0 \pi^0 \pi^0 / \eta$. The contributions from the cross feeds are small and will be considered in determining the signal yields. The mis-combination background is negligible.

To determine the signal yields of the decays $D^0 \rightarrow \pi^0 \pi^0 \pi^0$, $\pi^0 \pi^0 \eta$, and $\pi^0 \eta \eta$, unbinned maximum likelihood fits are performed to the M_{BC} distributions. The probability density function (PDF) for signal is modeled with the MC simulated shape convolved with a Gaussian function representing the resolution difference and a potential mass shift between data and MC simulation. The peaking backgrounds from the CF decay $D^0 \rightarrow K_S^0 \pi^0 / \eta$ (BKG I) and the decay $D^0 \rightarrow \pi^0 \pi^0 \pi^0 \pi^0$ (BKG II) as well as the cross feeds (BKG III) are also included in the fit. The combinatorial background (BKG IV) is modeled by an ARGUS function [15]. The shapes of the various peaking backgrounds are modeled with those of MC simulations, and the corresponding magnitudes are fixed to the values estimated with a data driven method. We select a control sample of $D^0 \rightarrow \pi^0 \pi^0 \pi^0 \pi^0$ from data with an approach similar to the signal selection, and obtain the yield $N_{4\pi^0}$ from a fit to the resulting M_{BC} distribution. A mixed MC sample, which includes the possible resonant decays $D^0 \rightarrow \bar{K}^*(892) \pi^0$, $\eta \pi^0$, $K_S^0 f_0'$, $f_0(980) \pi^0 \pi^0$, $K_L^0 \pi^0$, $K_S^0 K_S^0$ and $\eta' \pi^0$, is generated with known BFs [9] and is subject to the selection criteria of $D^0 \rightarrow \pi^0 \pi^0 \pi^0$ and $D^0 \rightarrow \pi^0 \pi^0 \pi^0 \pi^0$ to evaluate the mis-identification rate $\epsilon_{3\pi^0}$ and the detection efficiency $\epsilon_{4\pi^0}$, respectively. The magnitude of the background $D^0 \rightarrow \pi^0 \pi^0 \pi^0 \pi^0$ in the selection of $D^0 \rightarrow \pi^0 \pi^0 \pi^0$ is given by $N_{4\pi^0} \cdot \epsilon_{3\pi^0} / \epsilon_{4\pi^0}$. Similar data driven approaches are applied to determine the magnitude of the peaking background $D^0 \rightarrow \pi^0 \pi^0 \pi^0 \pi^0$, the cross feed and the number of CF decays $D^0 \rightarrow K_S^0 \pi^0 / \eta$ in each signal decay. The resulting fits for $D^0 \rightarrow \pi^0 \pi^0 \pi^0$, $\pi^0 \pi^0 \eta$ and $\pi^0 \eta \eta$ are shown in Figs. 2 (a), (b) and (c), respectively. The signal yields and statistical significances, which are estimated from the likelihood difference between the fits with and without the signal included after considering the

Table 2

Summary of ΔE requirements, signal yields (N_{DT}^{sig}), statistical significances, BFs by this measurement and in the PDG [9]. The first and second uncertainties are statistical and systematic, respectively. The upper limit is set at the 90% C.L.

Mode	ΔE (GeV)	N_{DT}^{sig}	Significance	$\mathcal{B} (\times 10^{-4})$	$\mathcal{B}_{PDG} (\times 10^{-4})$
$\pi^0 \pi^0 \pi^0$	(−0.115, 0.059)	60 ± 13	4.8σ	2.0 ± 0.4 ± 0.3	< 3.5
$\pi^0 \pi^0 \eta$	(−0.088, 0.053)	42 ± 12	3.8σ	3.8 ± 1.1 ± 0.7	–
$\pi^0 \eta \eta$	(−0.061, 0.045)	27 ± 6	5.5σ	7.3 ± 1.6 ± 1.5	–
$\eta \eta \eta$	(−0.030, 0.028)	–	–	< 1.3	–

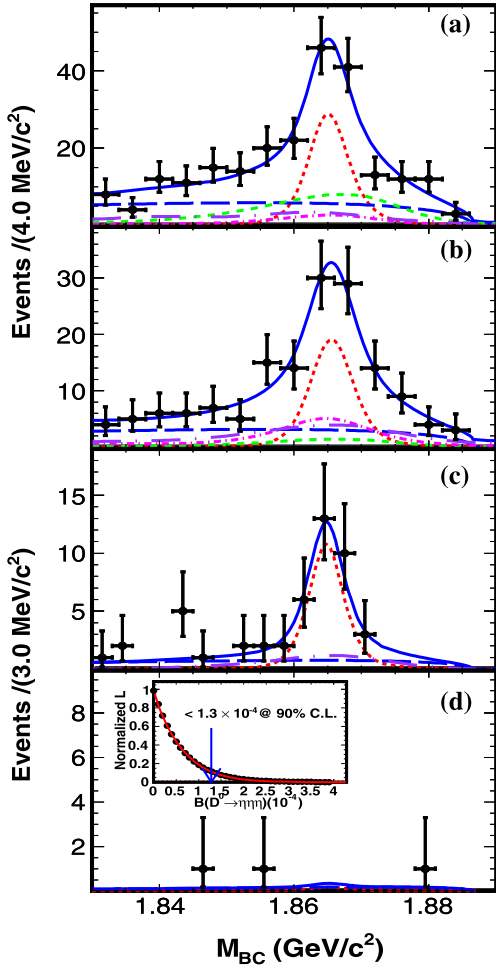


Fig. 2. (Color online.) Fits to the M_{BC} distributions of the accepted candidate events for (a) $D^0 \rightarrow \pi^0 \pi^0 \pi^0$, (b) $D^0 \rightarrow \pi^0 \pi^0 \eta$, (c) $D^0 \rightarrow \pi^0 \eta \eta$ and (d) $D^0 \rightarrow \eta \eta \eta$. Dots with error bars are data, the blue solid lines are the total fit curves, and the red dotted lines are the signal shapes. The green dashed, magenta dash-dotted, orange dash two-dotted and blue long-dashed lines denote BKG I, BKG II, BKG III and BKG IV (see text), respectively. The violet long dash-dotted lines are the remaining $D^0 \bar{D}^0$ background. The inset in plot (d) shows the normalized likelihood distribution including the systematic uncertainty, as a function of the expected BF. The blue arrow indicates the upper limit on the BF at the 90% C.L.

change in the number of degrees of freedom, are summarized in Table 2.

Since no obvious $D^0 \rightarrow \eta \eta \eta$ signal is observed, an upper limit on its decay BF is determined. We fit the M_{BC} distribution of the $D^0 \rightarrow \eta \eta \eta$ candidate events, where the signal is described by the MC simulated shape convoluted with a Gaussian function and the background by an ARGUS function. The parameters of the Gaussian function are fixed to those obtained in the fit of $D^0 \rightarrow \pi^0 \eta \eta$ decay. The resultant best fit is shown in Fig. 2 (d). The PDF for the expected signal yield is taken to be the normalized likelihood \mathcal{L} versus the BF in the fit, incorporating the systematic uncertainties as described below, and is shown as the inset plot in Fig. 2 (d). The upper limit on the BF at the 90% C.L., corresponding to $\int_0^{\text{up}} \mathcal{L}(x) dx / \int_0^\infty \mathcal{L}(x) dx = 0.9$, is calculated to be $< 1.3 \times 10^{-4}$.

The detection efficiencies for various decays of interest must take into account the effect of any intermediate states. The existence of intermediate states in the D^0 three-body decays is investigated by examining the corresponding Dalitz plots. Except for the decay $D^0 \rightarrow \pi^0 \eta \eta$, no obvious intermediate states are observed. Therefore, the detection efficiencies for the decays $D^0 \rightarrow \pi^0 \pi^0 \pi^0$,

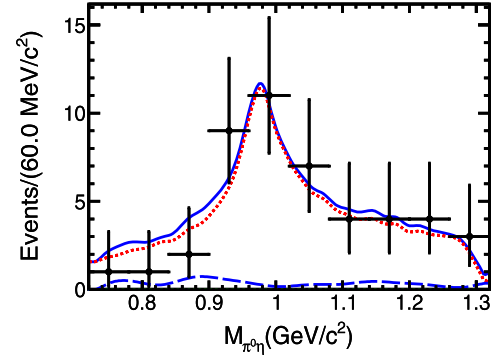


Fig. 3. (Color online.) Fits to the $M_{\pi^0 \eta}$ distribution. Dots with error bars are data, the blue solid line is the total fit curve, and the red dotted line is the signal shape. The blue long-dashed line is the background estimated from the inclusive MC.

$\pi^0 \pi^0 \eta$ and $\eta \eta \eta$ are obtained with MC samples of three-body phase space decay with uniform angular distributions.

For the decay $D^0 \rightarrow \pi^0 \eta \eta$, the $a_0(980)^0$ is evident in the $\pi^0 \eta$ invariant mass $M_{\pi^0 \eta}$ distribution. Fig. 3 shows the $M_{\pi^0 \eta}$ spectrum of 23 events with two entries per event from the data sample with additional requirements $-0.023 < \Delta E < 0.020$ GeV and $1.859 < M_{BC} < 1.871$ GeV/c². An unbinned maximum likelihood fit is performed on the $M_{\pi^0 \eta}$ distribution to determine the $a_0(980)^0$ signal yield.

In the fit, the shape of the $a_0(980)^0$ is described with the shape from the MC sample of $D^0 \rightarrow a_0(980)^0 \eta \rightarrow \pi^0 \eta \eta$, which has two components: one with the π^0 combined with the correct η coming from the $a_0(980)^0$ decay, and the other with the π^0 combined with the wrong η coming directly from the D^0 decay. The first peaks around the $a_0(980)^0$ mass, while the second contributes a broad shape in the $M_{\pi^0 \eta}$ distribution. The MC shape is convoluted with a Gaussian function to account for the mass resolution difference between data and MC simulation. In the MC simulation, the intermediate $a_0(980)^0$ state is parameterized with the Flatté formula [16] with the central mass and the $a_0(980)^0$ coupling constants coming from the Crystal Barrel experiment [17,18]. The component from the direct D^0 three-body decay is included in the fit, and its shape is the MC simulated shape, which is similar to that of the wrong η contribution in the $a_0(980)^0$ shape. We also include the background in the fit, where its shape is determined from the inclusive MC sample. Both magnitudes for the D^0 three-body decay component and background are left free in the fit. The fit curves are shown in Fig. 3. The fit yields are 21 ± 5 events for the $a_0(980)^0$ signal and 0 ± 4 events for the D^0 direct three-body decay, which implies the predominant process in the three-body decay of $D^0 \rightarrow \pi^0 \eta \eta$ is $D^0 \rightarrow a_0(980)^0 \eta$.

We also perform a fit without the $a_0(980)^0$ signal included, and the statistical significance of the $a_0(980)^0$ signal is calculated with the change of likelihood value with respect to that of the nominal fit taking into account the change of number of freedom in the fit. The significance for the $a_0(980)^0$ signal is only 2.6σ , although it is the predominant component in the three-body decay. Therefore, in the decay of $D^0 \rightarrow \pi^0 \eta \eta$, the detection efficiency is estimated with the MC sample of $D^0 \rightarrow a_0(980)^0 \eta \rightarrow \pi^0 \eta \eta$ as described above.

The resultant DT efficiencies for various decays are listed in Table 1. The BFs of these decays are calculated with Eq. (1), and summarized in Table 2.

5. Systematic uncertainties

With the DT technique, the BF measurements are insensitive to systematics coming from the ST side since they mostly cancel. For

Table 3
Relative systematic uncertainties (in %) in the BF measurements.

Source	$\pi^0\pi^0\pi^0$	$\pi^0\pi^0\eta$	$\pi^0\eta\eta$	$\eta\eta\eta$
$\pi^0(\eta)$ reconstruction	5.7	7.4	9.5	9.2
ΔE requirement	0.9	1.9	1.5	1.5
CF background veto	0.6	0.8	–	–
χ^2 requirement	1.1	0.9	1.5	–
M_{BC} fit	5.0	7.6	5.2	–
MC model	7.9	9.4	12.6	–
MC statistics	0.5	0.6	0.6	0.7
$\pi^0(\eta)$ BFs	0.1	0.5	1.0	1.5
Strong phase correction	10.5	9.4	10.7	10.7
Total	15.3	17.2	20.0	14.3

the signal side, systematic uncertainties come mainly from the $\pi^0(\eta)$ reconstruction efficiency, ΔE resolution, CF background veto, χ^2 requirement, M_{BC} fit, MC model, MC statistics, BFs of π^0 and η decays, and strong phase correction.

The π^0 reconstruction efficiency, including the photon detection efficiency, is studied as a function of π^0 momentum using a control sample of $D^0 \rightarrow K^-\pi^+\pi^0$ events. The difference of the π^0 reconstruction efficiencies between data and MC simulation is regarded as the uncertainty related to π^0 reconstruction. We assume that the uncertainty due to reconstruction of the η is the same as that for the π^0 . The momentum weighted uncertainties of $\pi^0(\eta)$ reconstruction efficiencies are taken as the associated systematic uncertainties and are listed in Table 3 for each decay.

Uncertainty in the ΔE resolution is studied by widening the ΔE requirement from 3 to 3.5 times the resolution around the ΔE peak. For each decay, the resultant change of the BF is taken as the systematic uncertainty.

To estimate the uncertainty due to the K_S^0 veto for $D^0 \rightarrow \pi^0\pi^0\pi^0$ and $\pi^0\pi^0\eta$ decays, the measurement is repeated with an alternative K_S^0 mass window rejection region of $450 < M_{\pi^0\pi^0} < 530$ MeV/ c^2 , which is enlarged from 4.5σ to 5.0σ of the resolution. The change of the BF for each decay is taken as the relevant systematic uncertainty.

The uncertainty arising from the $\chi^2_{4\pi(ABC)}$ requirements is investigated by repeating the measurement with an alternative requirement $\chi^2_{4\pi(ABC)} < 25$. The resultant difference of the BF is taken as the corresponding systematic uncertainty for each decay.

Several aspects are considered to estimate the uncertainty related to the M_{BC} fit. To examine the uncertainty in the fit range, a fit with an alternative range of (1.835, 1.890) GeV/ c^2 is performed. The uncertainty of the signal shape is examined with an alternative fit, in which a Crystal Ball function is used to model the D^0 signal. Due to the long lifetime of K_S^0 , the photons from π^0 (which are from K_S^0 decay) decay do not originate from the IP. To study the uncertainty due to the imperfect simulation of the photon production vertex and its abnormal incidence into the EMC, an alternative MC sample, in which the K_S^0 lifetime is set to zero, is used to determine the magnitude of BKG I. The uncertainty in BKG II is investigated with an alternative MC sample of $D^0 \rightarrow \pi^0\pi^0\pi^0\pi^0$ generated as phase space decay. The uncertainty from BKG III is checked by varying its magnitude by one standard deviation in the fit. The uncertainty from BKG IV is investigated by replacing the ARGUS function with the inclusive MC simulated background shape. For each of these sources, the resultant difference of the signal yield is treated as the corresponding systematic uncertainty for each decay. The total uncertainty associated with the M_{BC} fit is the quadratic sum of the above individual values.

The uncertainty in the MC model is examined by analyzing the alternative MC events with and without involving the resonances $f_0(980)$ and $a_0(980)^0$. The maximum change in the detection efficiency is taken as the systematic uncertainty. For the

decay $D^0 \rightarrow \pi^0\pi^0\pi^0$, the MC sample with $f_0(980)$ intermediate state, $D^0 \rightarrow f_0(980)\pi^0 \rightarrow \pi^0\pi^0\pi^0$, is selected. For the decay $D^0 \rightarrow \pi^0\pi^0\eta$, the MC samples with $f_0(980)$ or $a_0(980)^0$ intermediate states, $D^0 \rightarrow f_0(980)\eta \rightarrow \pi^0\pi^0\eta$ or $D^0 \rightarrow a_0(980)^0\pi^0 \rightarrow \pi^0\pi^0\eta$, are chosen. For the decay $D^0 \rightarrow \pi^0\eta\eta$, the MC sample of the direct phase space decay is used. As for the decay $D^0 \rightarrow \eta\eta\eta$, no uncertainty in the MC model is assigned due to the relatively small phase space.

The uncertainty on the efficiency due to limited MC statistics is determined by $\sqrt{\epsilon(1-\epsilon)/N}$. Here, ϵ is the detection efficiency, and N is the number of the generated MC events. The uncertainties of the BFs for π^0 and η decays to two photons are taken from the PDG [9].

The uncertainty due to the quantum-correlation of the $D^0\bar{D}^0$ pair is considered via the strong phase factor. The absolute BF is calculated by $B_{CP\pm}^{\text{sig}} = \frac{1}{1 \mp C_f} B^{\text{sig}}$, where B^{sig} is calculated from Eq. (1), C_f is the strong phase factor [19], which is $(-12.4 \pm 1.8)\%$, $(-8.7 \pm 1.6)\%$ and $(-7.0 \pm 1.3)\%$ for the ST mode of $\bar{D}^0 \rightarrow K^+\pi^-$, $K^+\pi^-\pi^0$ and $K^+\pi^-\pi^-\pi^+$, respectively. The value of CP+ or CP– that determine the largest difference in BFs is used to give the systematic uncertainty.

Assuming all uncertainties, summarized in Table 3, are independent, the total uncertainties in the BF measurements are obtained by adding the individual uncertainties in quadrature.

6. Summary

In summary, by analyzing an e^+e^- annihilation data sample of 2.93 fb^{-1} collected at $\sqrt{s} = 3.773$ GeV with the BESIII detector and using a DT method, we present the first observation of the SCS decay $D^0 \rightarrow \pi^0\eta\eta$ with statistical significance of 5.5σ . We find the first evidence for the SCS decays $D^0 \rightarrow \pi^0\pi^0\pi^0$ and $\pi^0\pi^0\eta$ with statistical significances of 4.8σ and 3.8σ , respectively. The corresponding BFs are measured to be $B(D^0 \rightarrow \pi^0\pi^0\pi^0) = (2.0 \pm 0.4 \pm 0.3) \times 10^{-4}$, $B(D^0 \rightarrow \pi^0\pi^0\eta) = (3.8 \pm 1.1 \pm 0.7) \times 10^{-4}$, and $B(D^0 \rightarrow \pi^0\eta\eta) = (7.3 \pm 1.6 \pm 1.5) \times 10^{-4}$, where the uncertainties are statistical and systematic, respectively. We do not observe a $D^0 \rightarrow \eta\eta\eta$ signal, and the upper limit on its decay BF is $B(D^0 \rightarrow \eta\eta\eta) < 1.3 \times 10^{-4}$ at the 90% C.L. These results are summarized in Table 2, and the upper limit in the PDG [9] is also listed. The BF for $D^0 \rightarrow \pi^0\pi^0\pi^0$ is consistent with the BF upper limit set by CLEO [3] and is approximately three times of its theoretical prediction [20], which indicates that the model needs to be improved.

Acknowledgements

The BESIII collaboration thanks the staff of BEPCII and the IHEP computing center for their strong support. This work is supported in part by National Key Basic Research Program of China under Contract No. 2015CB856700; National Natural Science Foundation of China (NSFC) under Contracts Nos. 11335008, 11375170, 11425524, 11475164, 11475169, 11605196, 11605198, 11625523, 11635010, 11705192, 11735014; the Chinese Academy of Sciences (CAS) Large-Scale Scientific Facility Program; the CAS Center for Excellence in Particle Physics (CCEPP); Joint Large-Scale Scientific Facility Funds of the NSFC and CAS under Contracts Nos. U1532102, U1532257, U1532258, U1732263; CAS Key Research Program of Frontier Sciences under Contracts Nos. QYZDJ-SSW-SLH003, QYZDJ-SSW-SLH040; 100 Talents Program of CAS; INPAC and Shanghai Key Laboratory for Particle Physics and Cosmology; German Research Foundation DFG under Contracts Nos. Collaborative Research Center CRC 1044, FOR 2359; Istituto Nazionale di Fisica Nucleare, Italy; Koninklijke Nederlandse Akademie van Wetenschappen (KNAW) under Contract

No. 530-4CDP03; Ministry of Development of Turkey under Contract No. DPT2006K-120470; National Science and Technology fund; The Swedish Research Council; U.S. Department of Energy under Contracts Nos. DE-FG02-05ER41374, DE-SC-0010118, DE-SC-0010504, DE-SC-0012069; University of Groningen (RuG) and the Helmholtzzentrum fuer Schwerionenforschung GmbH (GSI), Darmstadt.

References

- [1] M. Gaspero, et al., *Phys. Rev. D* 78 (2008) 014015.
- [2] LHCb Collaboration, Synergy of BESIII and LHCb physics programmes, LHCb-PUB-2016-025.
- [3] P. Rubin, et al., CLEO Collaboration, *Phys. Rev. Lett.* 96 (2006) 081802.
- [4] M. Ablikim, et al., BESIII Collaboration, *Chin. Phys. C* 37 (2013) 123001; M. Ablikim, et al., BESIII Collaboration, *Phys. Lett. B* 753 (2016) 629.
- [5] M. Ablikim, et al., BESIII Collaboration, *Nucl. Instrum. Methods A* 614 (2010) 345.
- [6] S. Agostinelli, et al., *Nucl. Instrum. Methods A* 506 (2003) 250.
- [7] S. Jadach, B.F.L. Ward, Z. Was, *Comput. Phys. Commun.* 130 (2000) 260.
- [8] S. Jadach, B.F.L. Ward, Z. Was, *Phys. Rev. D* 63 (2001) 113009.
- [9] K.A. Olive, et al., Particle Data Group, *Chin. Phys. C* 38 (2014) 090001.
- [10] R.G. Ping, *Chin. Phys. C* 32 (2008) 599.
- [11] D.J. Lange, *Nucl. Instrum. Methods A* 462 (2001) 152.
- [12] J.C. Chen, et al., *Phys. Rev. D* 62 (2000) 034003.
- [13] R.M. Baltrusaitis, et al., MARK-III Collaboration, *Phys. Rev. Lett.* 56 (1986) 2140.
- [14] J. Adler, et al., MARK-III Collaboration, *Phys. Rev. Lett.* 60 (1988) 89.
- [15] H. Albrecht, et al., ARGUS Collaboration, *Phys. Rev. Lett. B* 241 (1990) 278.
- [16] S.M. Flatté, *Phys. Lett. B* 63 (1976) 224.
- [17] J.J. Wu, B.S. Zou, *Phys. Rev. D* 78 (2008) 074017.
- [18] D.V. Bugg, V.V. Anisovich, A.V. Sarantsev, B.S. Zou, *Phys. Rev. D* 50 (1994) 4412.
- [19] M. Ablikim, et al., BESIII Collaboration, Measurement of the $D^0 \rightarrow K_{S,L}^0 \pi^0 (\pi^0)$ branching fraction and y_{CP} , in preparation.
- [20] M. Gaspero, for BABAR Collaboration, Study of the $D^0 \rightarrow \pi^+ \pi^- \pi^0$ decay at BABAR, arXiv:1001.3317 [hep-ex].